Enrollment and Graduation Rates of Programs at NMHU

Prepared by the Office of Institutional Effectiveness and Research

March, 2012

Table of Contents

The College of Arts and Sciences 3

Department of Biology and Chemistry 3

Chemistry Undergraduate Program 4

Chemistry Graduate Program 4

Department of English and Philosophy 6

English Undergraduate Program 6

English Graduate Program 7

Exercise and Sport Science 8

Health Undergraduate Program 8

HPS Undergraduate Program 9

HPS Graduate Program 10

Department of History, Political Science, Languages and Culture 11

History Undergraduate Program 11

Political Science Undergraduate Program 12

Spanish Undergraduate Program 13

Department of Math and Computer Science 14

Computer Science Undergraduate Program 14

Computer and Mathematical Modeling Program 15

Mathematics Undergraduate Program 16

Pre-Engineering Program 17

Department of Natural Resource Management 18

Forestry Undergraduate Program 18

Environmental Geology Undergraduate Program 19

Department of Nursing 20

Department of Social and Behavioral Sciences 21

Criminal Justice Studies Undergraduate Program 21

Psychology Undergraduate Program 22

Psychology Graduate Program 23

Sociology/Anthropology Undergraduate Program 24

Department of Visual and Performing Arts 26

Fine Arts Undergraduate Program 26
Music Undergraduate Program 27
Interdisciplinary Programs 28
University Studies Undergraduate Program 28
Life Sciences Graduate Program 29
Media Arts and Computer Science Graduate Program 30
Public Affairs Graduate Program 31
Southwest Studies Graduate Program 32
School of Business, Media and Technology 33
Business Program 33
Business Undergraduate Program 33
Business Graduate Program 34
Media Arts Undergraduate Program 35
School of Education 36
Undergraduate Programs 36
Early Childhood/Multicultural Education 36
Elementary Education 37
Special Education 37
Graduate Programs 38
Educational Administration/Educational Leadership 38
Curriculum and Instruction 39
Special Education 40
Guidance and Counseling 41
School of Social Work 42
Undergraduate Program 42
Graduate Program 43

The College of Arts and Sciences

Department of Biology and Chemistry

Biology Undergraduate Program

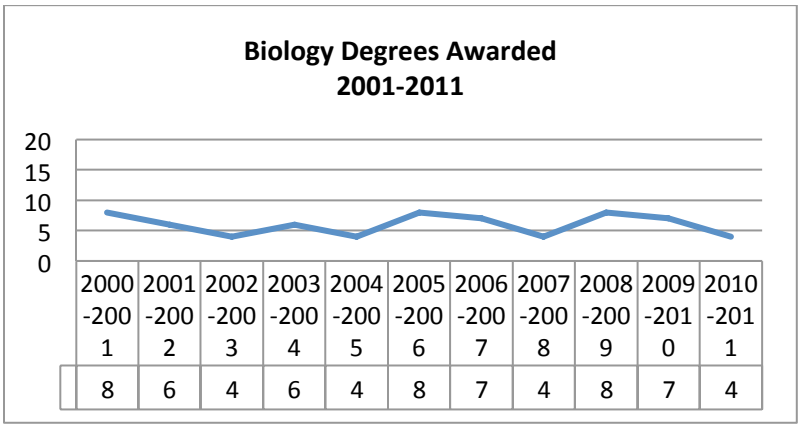

2000-2001	2001-2002	2002-2003	2003-2004	2004-2005	2005-2006	2006-2007	2007-2008	2008-2009	2009-2010	2010-2011
8	6	4	6	4	8	7	4	8	7	4

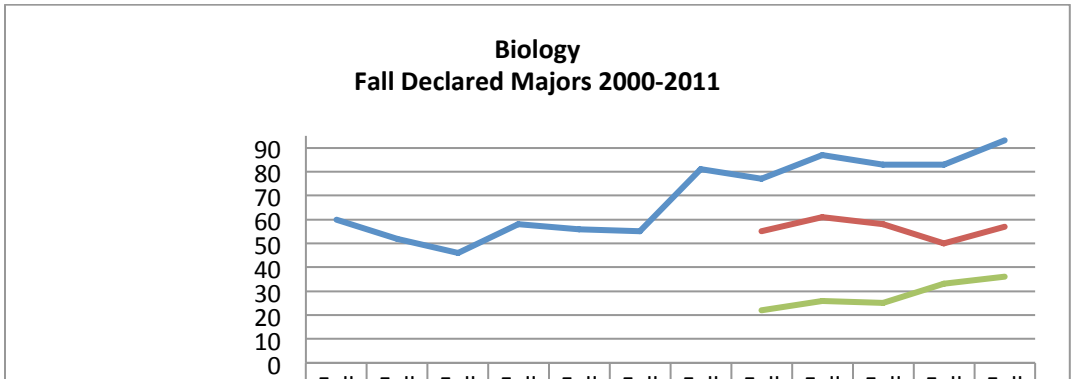

	Fall 2000	Fall 2001	Fall 2002	Fall 2003	Fall 2004	Fall 2005	Fall 2006	Fall 2007	Fall 2008	Fall 2009	Fall 2010	Fall 2011
Total	60	52	46	58	56	55	81	77	87	83	83	93
under classmen								55	61	58	50	57
upper classmen								22	26	25	33	36

Chemistry Undergraduate Program

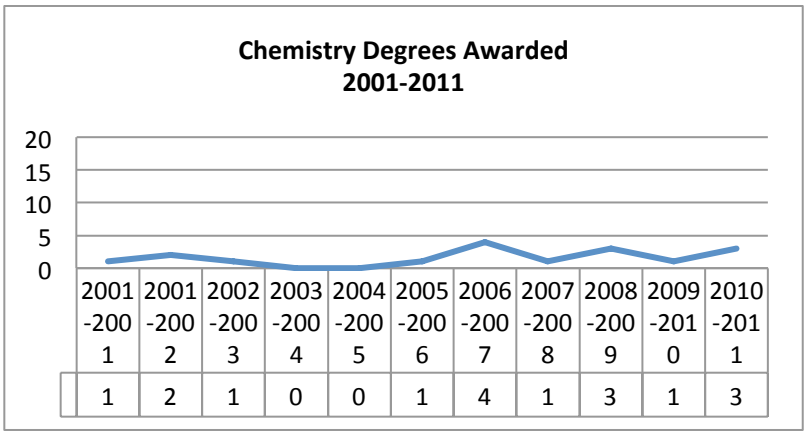

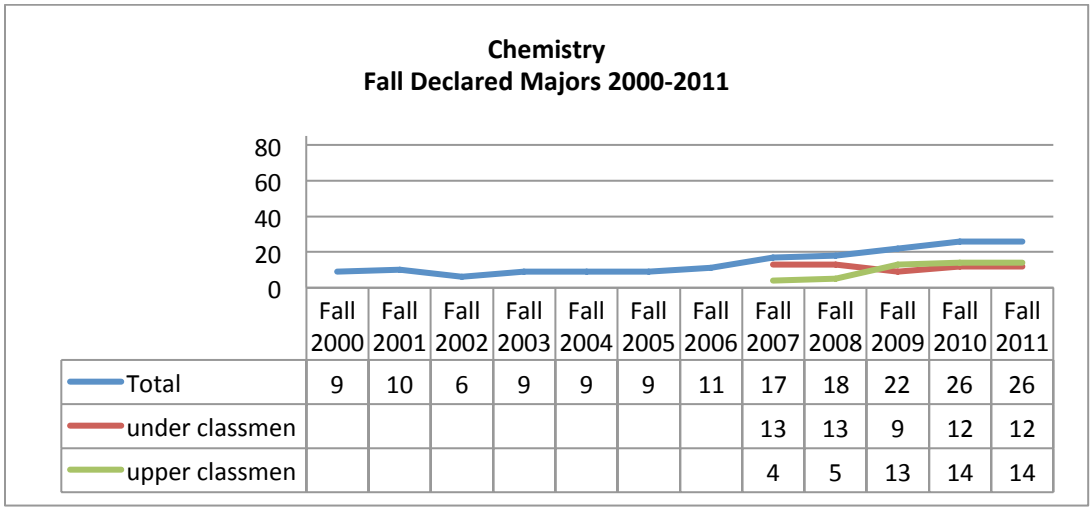

Chemistry Graduate Program

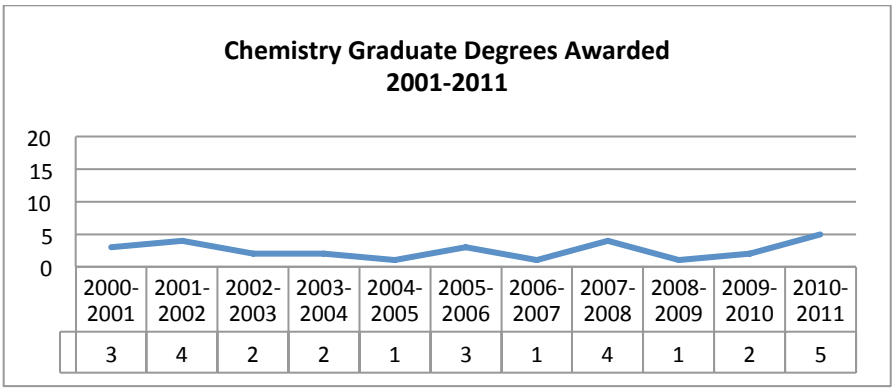

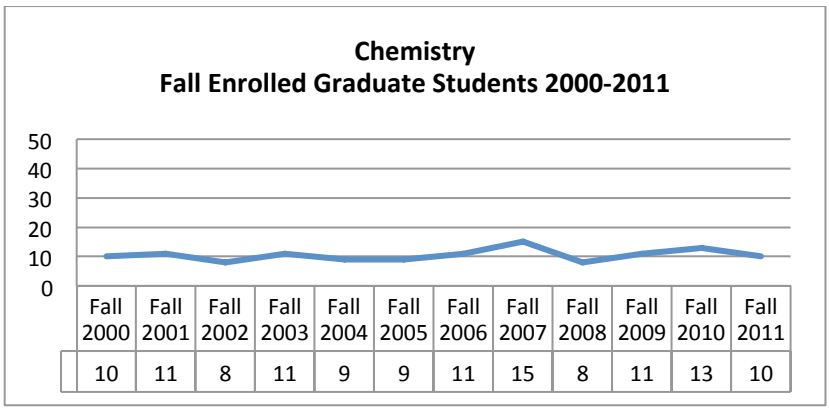
Chemistry
Fall Enrolled Graduate Students 2000-2011
50
40
30
20
10
0
Fall 2000
Fall 2001
Fall 2002
Fall 2003
Fall 2004
Fall 2005
Fall 2006
Fall 2007
Fall 2008
Fall 2009
Fall 2010
Fall 2011
10
11
8
11
9
9
11
15
8
11
13
10

Department of English and Philosophy

English Undergraduate Program



2000-2001	2001-2002	2002-2003	2003-2004	2004-2005	2005-2006	2006-2007	2007-2008	2008-2009	2009-2010	2010-2011
2	5	7	2	1	1	4	6	1	1	3

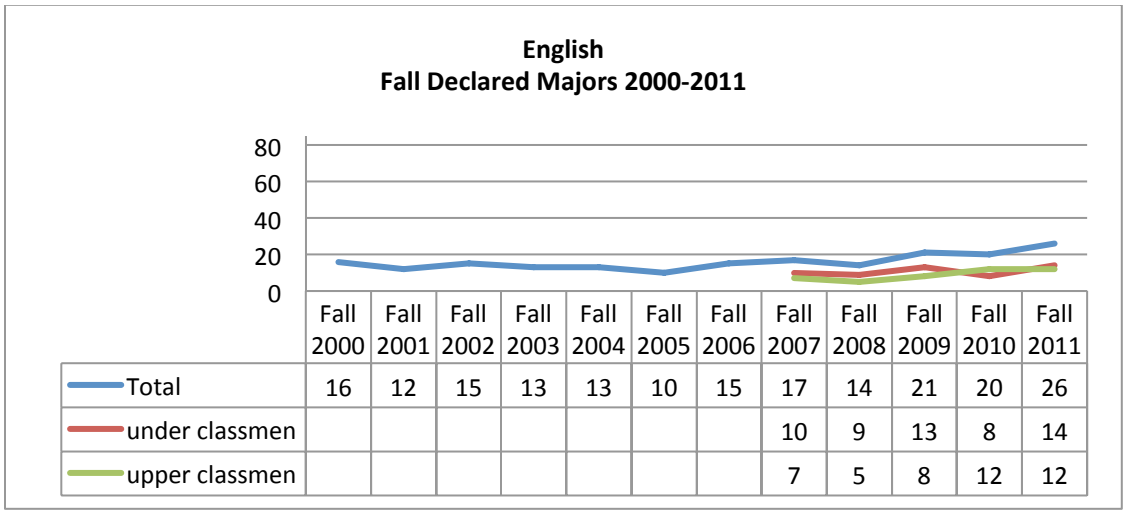

	Fall 2000	Fall 2001	Fall 2002	Fall 2003	Fall 2004	Fall 2005	Fall 2006	Fall 2007	Fall 2008	Fall 2009	Fall 2010	Fall 2011
Total	16	12	15	13	13	10	15	17	14	21	20	26
under classmen								10	9	13	8	14
upper classmen								7	5	8	12	12

English Graduate Program



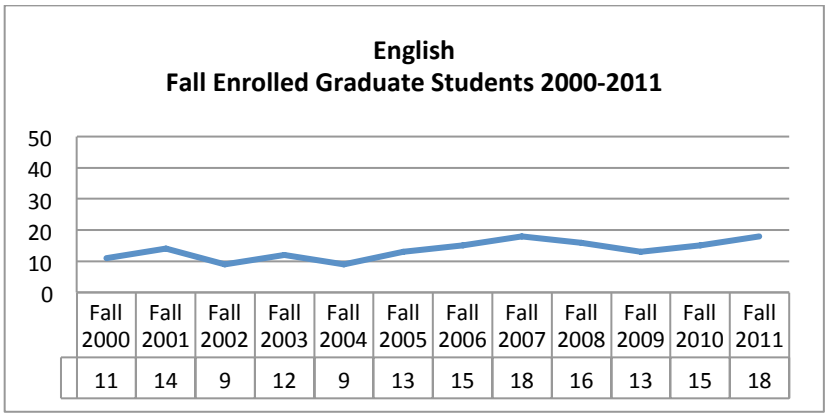

Exercise and Sport Science

Health Undergraduate Program

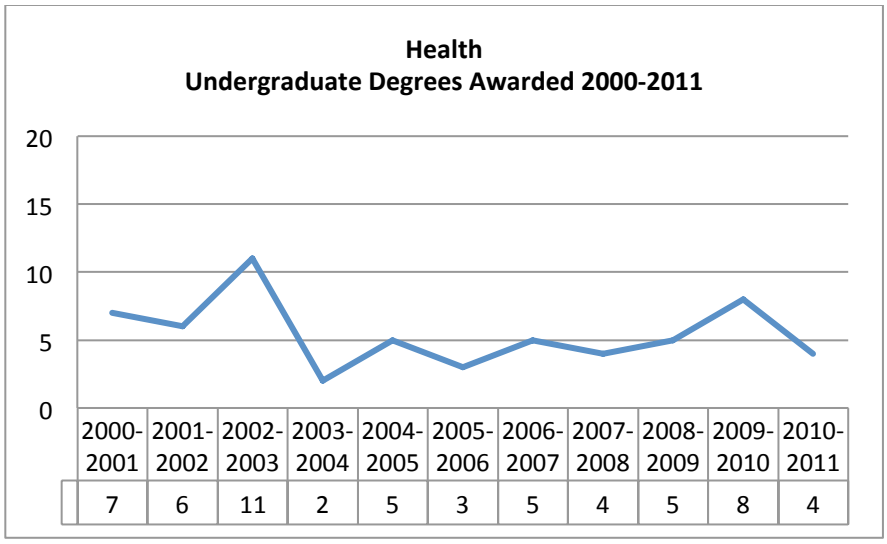

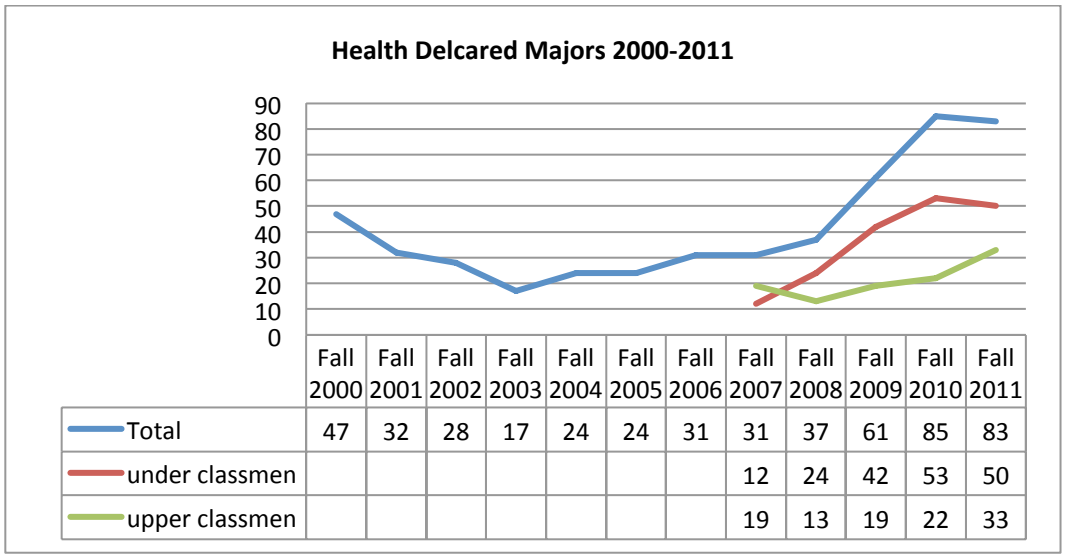

	Fall 2000	Fall 2001	Fall 2002	Fall 2003	Fall 2004	Fall 2005	Fall 2006	Fall 2007	Fall 2008	Fall 2009	Fall 2010	Fall 2011
Total	47	32	28	17	24	24	31	31	37	61	85	83
under classmen								12	24	42	53	50
upper classmen								19	13	19	22	33

HPS Undergraduate Program

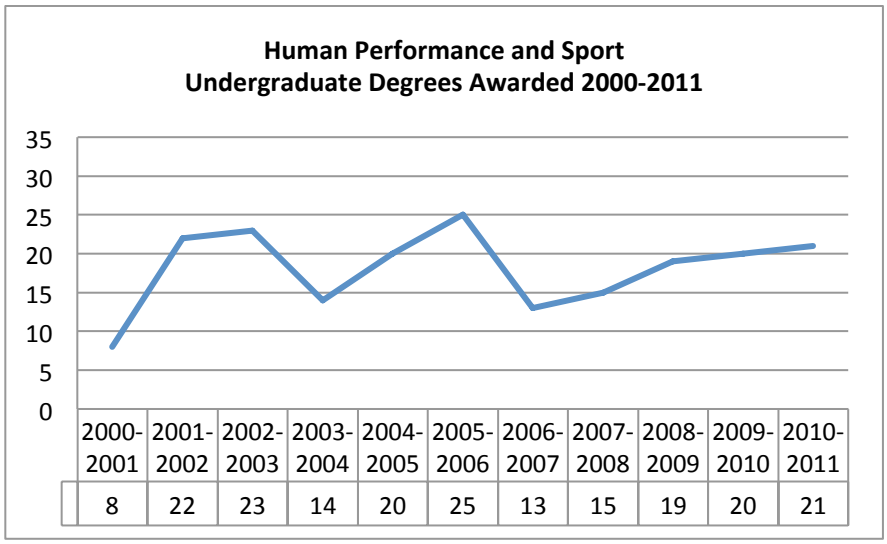

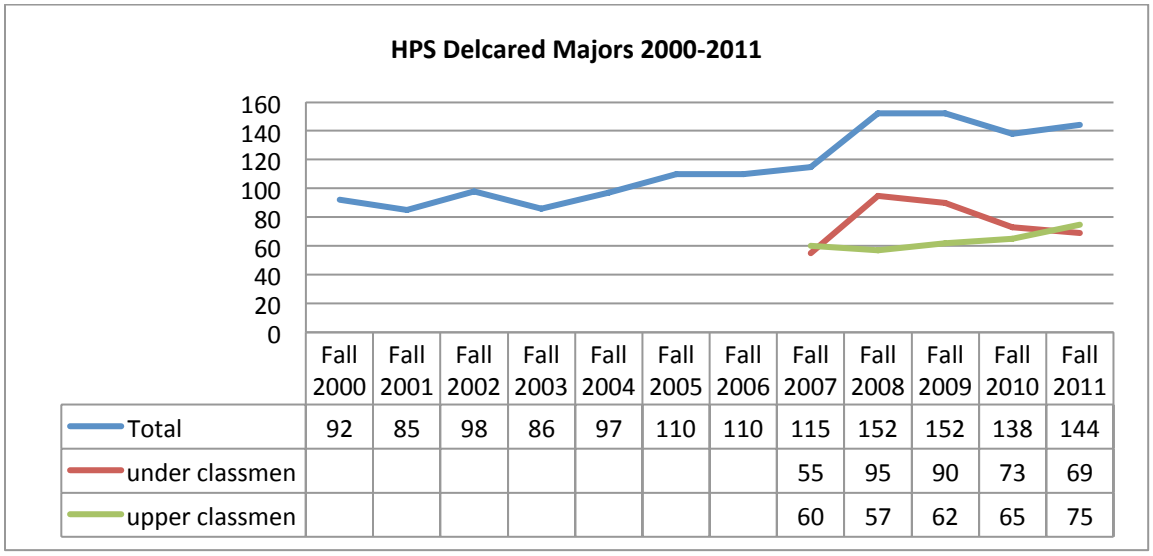

	Fall 2000	Fall 2001	Fall 2002	Fall 2003	Fall 2004	Fall 2005	Fall 2006	Fall 2007	Fall 2008	Fall 2009	Fall 2010	Fall 2011
Total	92	85	98	86	97	110	110	115	152	152	138	144
under classmen								55	95	90	73	69
upper classmen								60	57	62	65	75

HPS Graduate Program

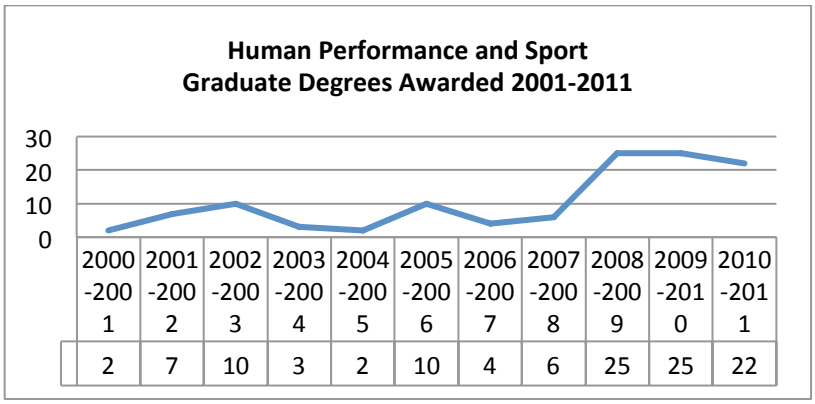

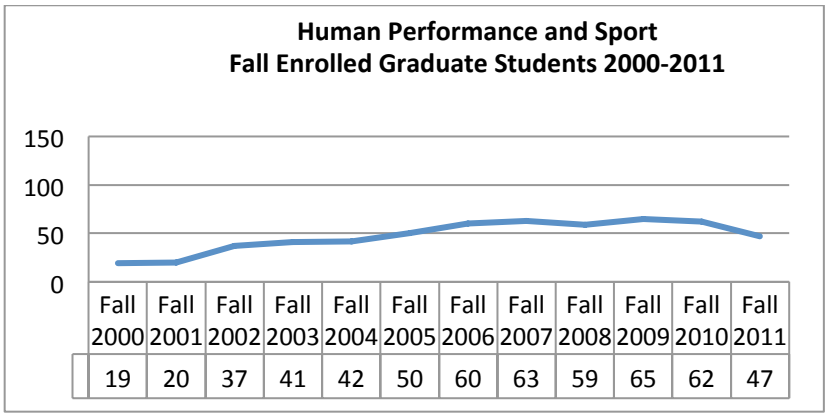

Department of History, Political Science, Languages and Culture

History Undergraduate Program

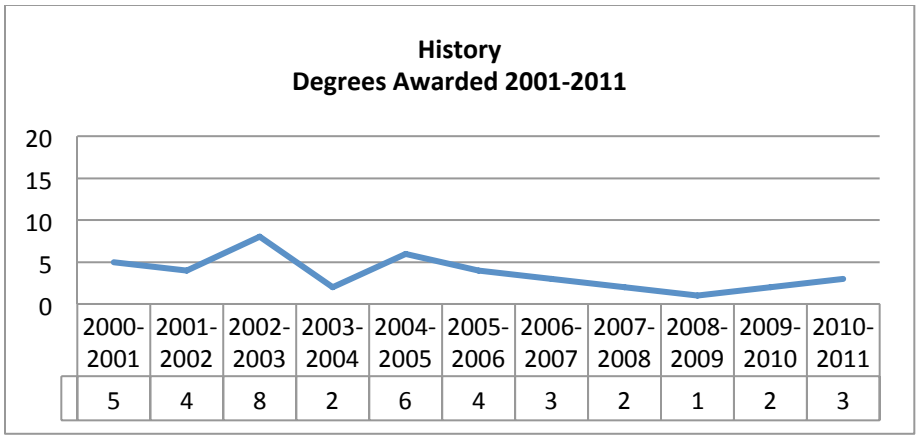

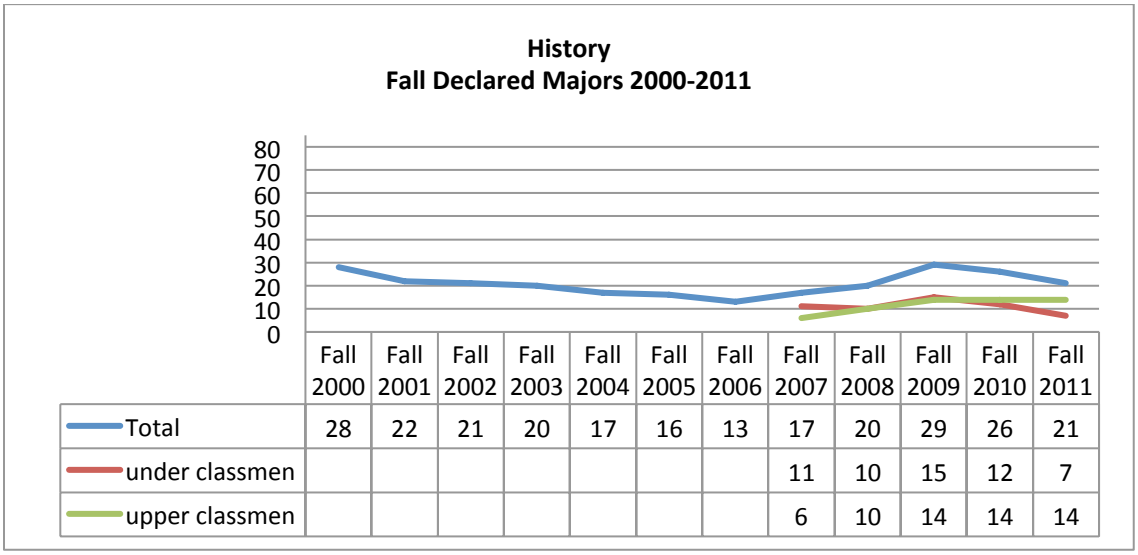

	Fall 2000	Fall 2001	Fall 2002	Fall 2003	Fall 2004	Fall 2005	Fall 2006	Fall 2007	Fall 2008	Fall 2009	Fall 2010	Fall 2011
Total	28	22	21	20	17	16	13	17	20	29	26	21
under classmen								11	10	15	12	7
upper classmen								6	10	14	14	14

Political Science Undergraduate Program

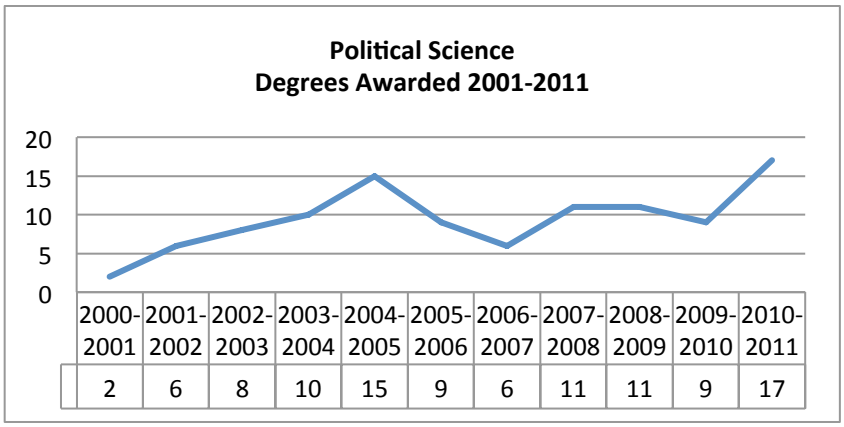

	2000-2001	2001-2002	2002-2003	2003-2004	2004-2005	2005-2006	2006-2007	2007-2008	2008-2009	2009-2010	2010-2011
	2	6	8	10	15	9	6	11	11	9	17

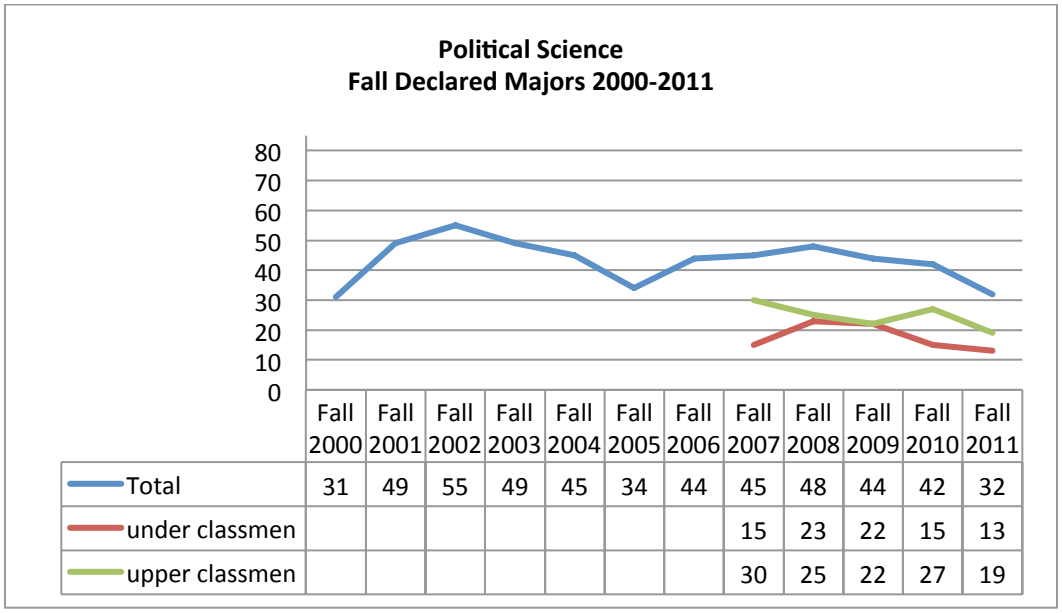

	Fall 2000	Fall 2001	Fall 2002	Fall 2003	Fall 2004	Fall 2005	Fall 2006	Fall 2007	Fall 2008	Fall 2009	Fall 2010	Fall 2011
Total	31	49	55	49	45	34	44	45	48	44	42	32
under classmen								15	23	22	15	13
upper classmen								30	25	22	27	19

Spanish Undergraduate Program

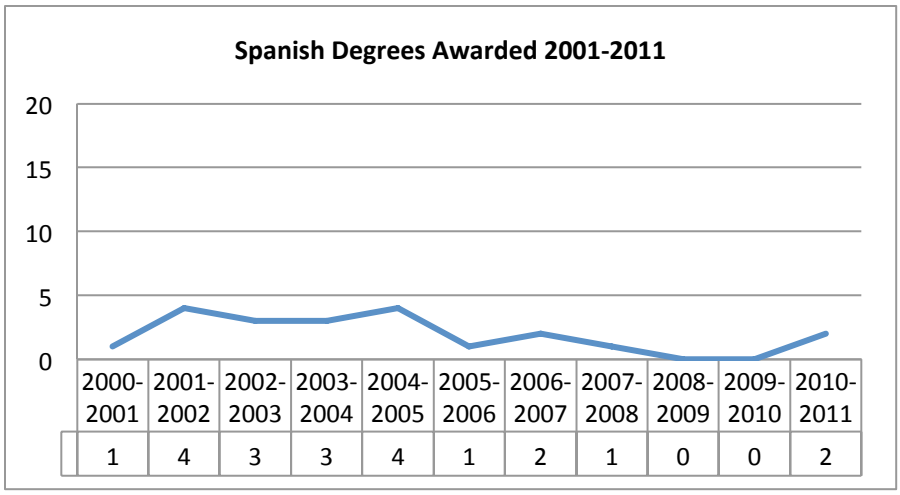

2000-2001	2001-2002	2002-2003	2003-2004	2004-2005	2005-2006	2006-2007	2007-2008	2008-2009	2009-2010	2010-2011
1	4	3	3	4	1	2	1	0	0	2

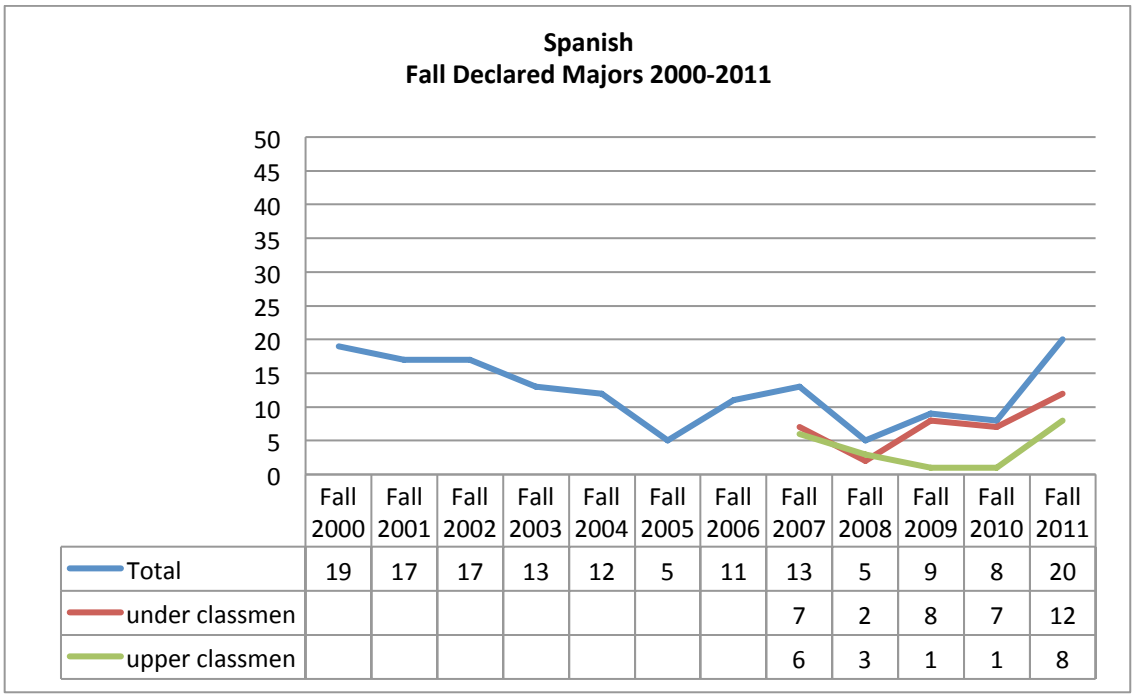

	Fall 2000	Fall 2001	Fall 2002	Fall 2003	Fall 2004	Fall 2005	Fall 2006	Fall 2007	Fall 2008	Fall 2009	Fall 2010	Fall 2011
Total	19	17	17	13	12	5	11	13	5	9	8	20
under classmen								7	2	8	7	12
upper classmen								6	3	1	1	8

Department of Math and Computer Science

Computer Science Undergraduate Program

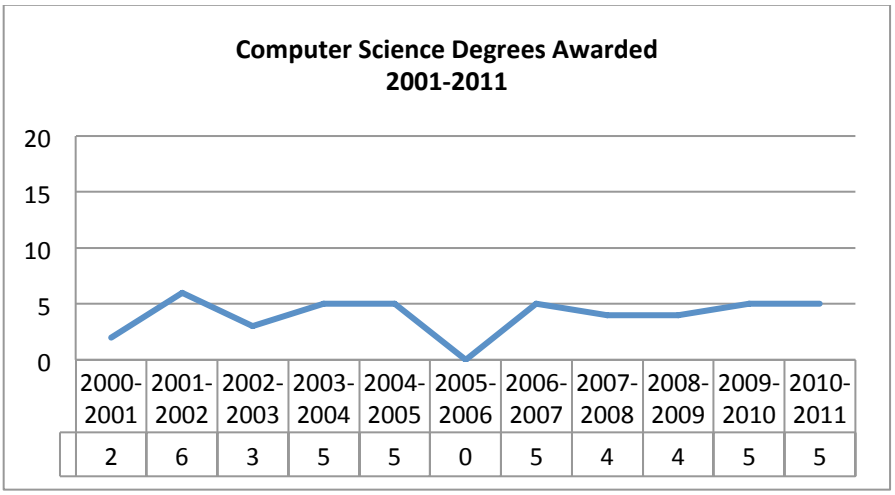

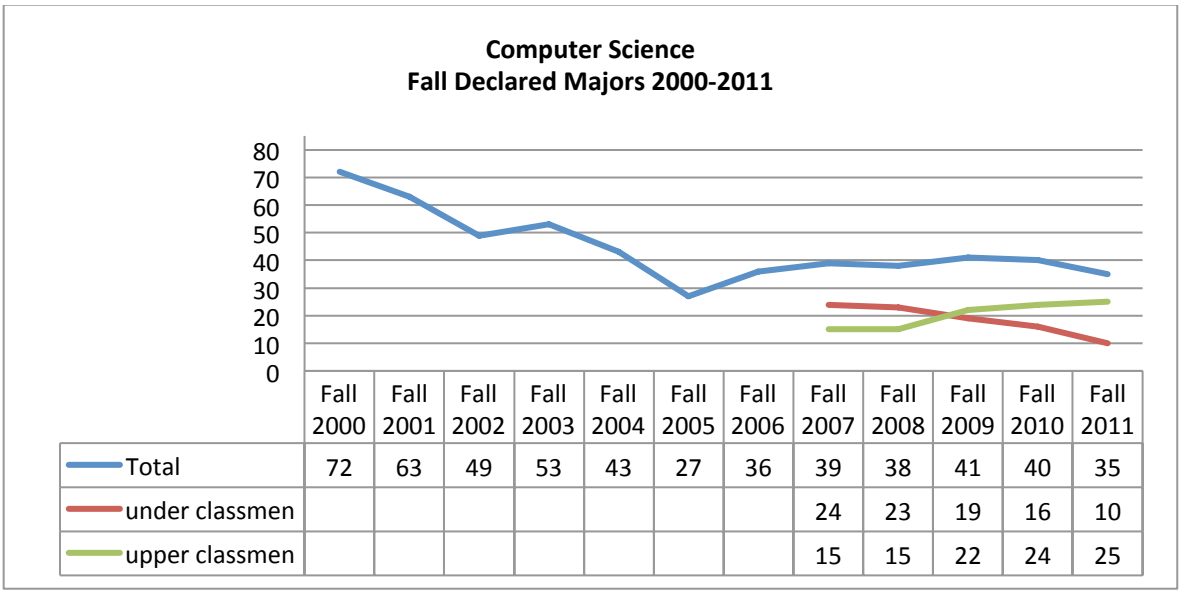

	Fall 2000	Fall 2001	Fall 2002	Fall 2003	Fall 2004	Fall 2005	Fall 2006	Fall 2007	Fall 2008	Fall 2009	Fall 2010	Fall 2011
Total	72	63	49	53	43	27	36	39	38	41	40	35
under classmen								24	23	19	16	10
upper classmen								15	15	22	24	25

Computer and Mathematical Modeling Program



	Fall 2007	Fall 2008	Fall 2009	Fall 2010	Fall 2011
Total	1	2	2	2	2
under classmen	1	2	2	2	0
upper classmen	0	0	0	0	2

Mathematics Undergraduate Program

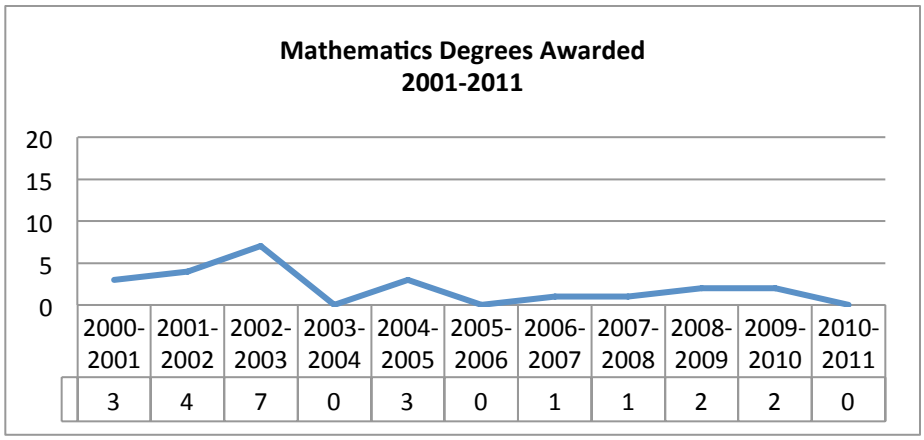

2000-2001	2001-2002	2002-2003	2003-2004	2004-2005	2005-2006	2006-2007	2007-2008	2008-2009	2009-2010	2010-2011
3	4	7	0	3	0	1	1	2	2	0

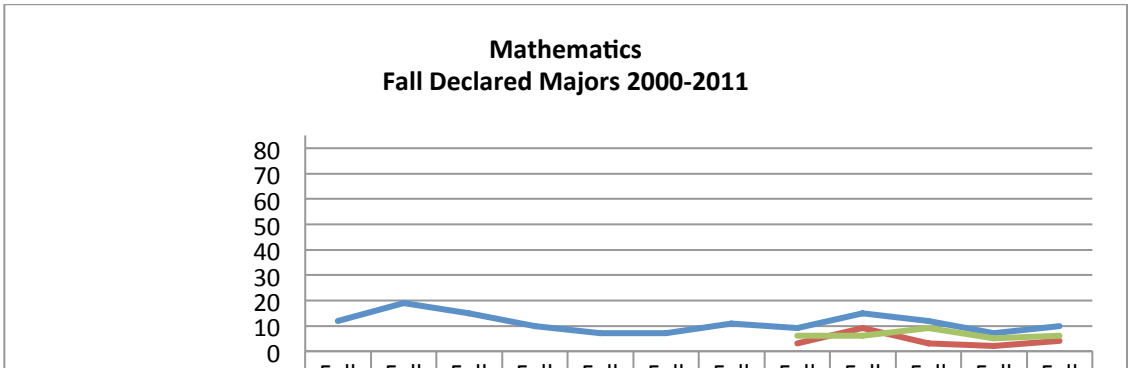

	Fall 2000	Fall 2001	Fall 2002	Fall 2003	Fall 2004	Fall 2005	Fall 2006	Fall 2007	Fall 2008	Fall 2009	Fall 2010	Fall 2011
Total	12	19	15	10	7	7	11	9	15	12	7	10
under classmen								3	9	3	2	4
upper classmen								6	6	9	5	6

Pre-Engineering Program

(this includes all majors with the word "engineering" in them)

Highlands no longer has an actual engineering major, and we no longer grant degrees in that field. However, we do have a pre-engineering program that is designed to prepare students to transfer to another university and finish a degree in engineering.

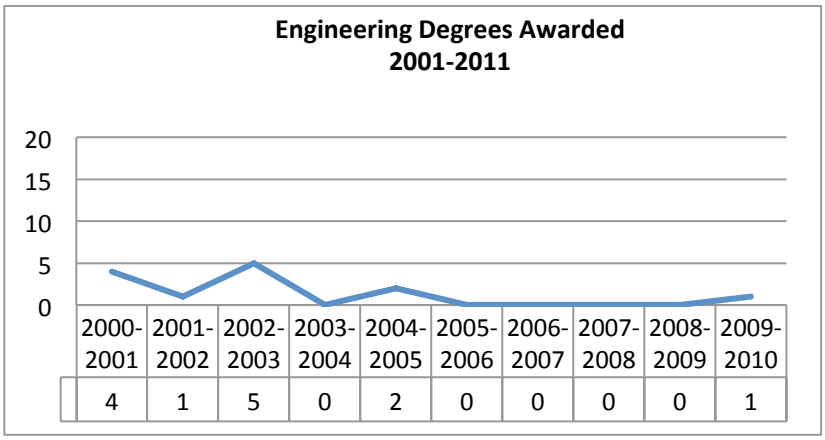

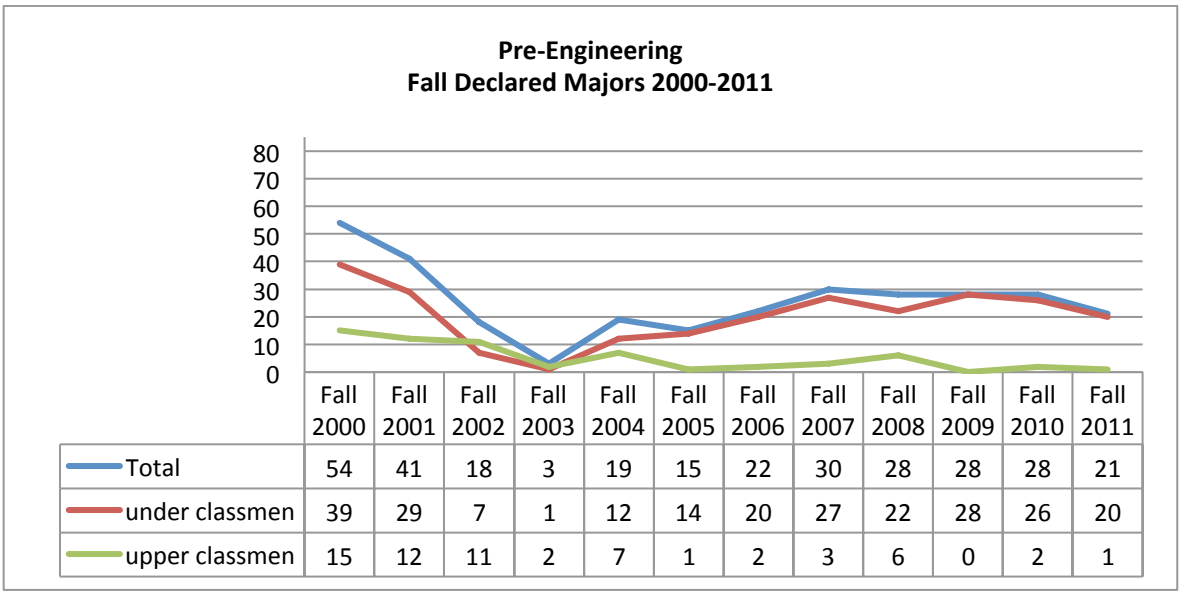

	Fall 2000	Fall 2001	Fall 2002	Fall 2003	Fall 2004	Fall 2005	Fall 2006	Fall 2007	Fall 2008	Fall 2009	Fall 2010	Fall 2011
Total	54	41	18	3	19	15	22	30	28	28	28	21
under classmen	39	29	7	1	12	14	20	27	22	28	26	20
upper classmen	15	12	11	2	7	1	2	3	6	0	2	1

Department of Natural Resource Management

Forestry Undergraduate Program

These graphs include the majors from the Natural Resource Management program and Environmental Science majors with a concentration in environmental science. Both of those programs were subsumed into the current Forestry program.

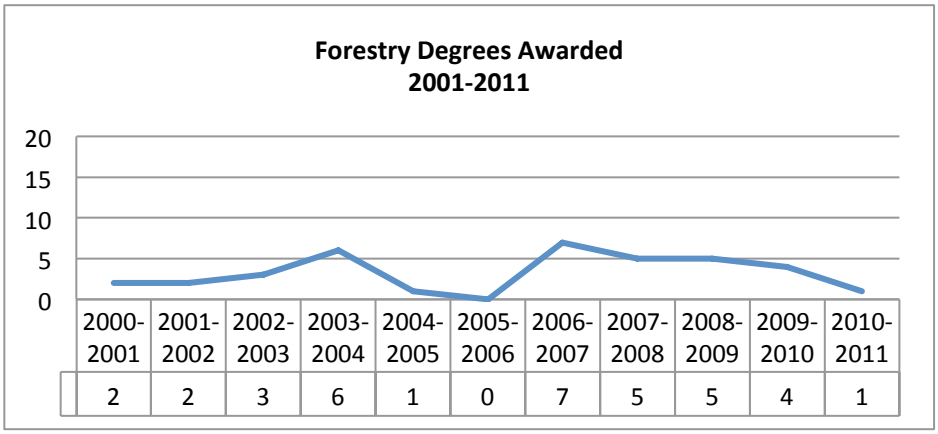

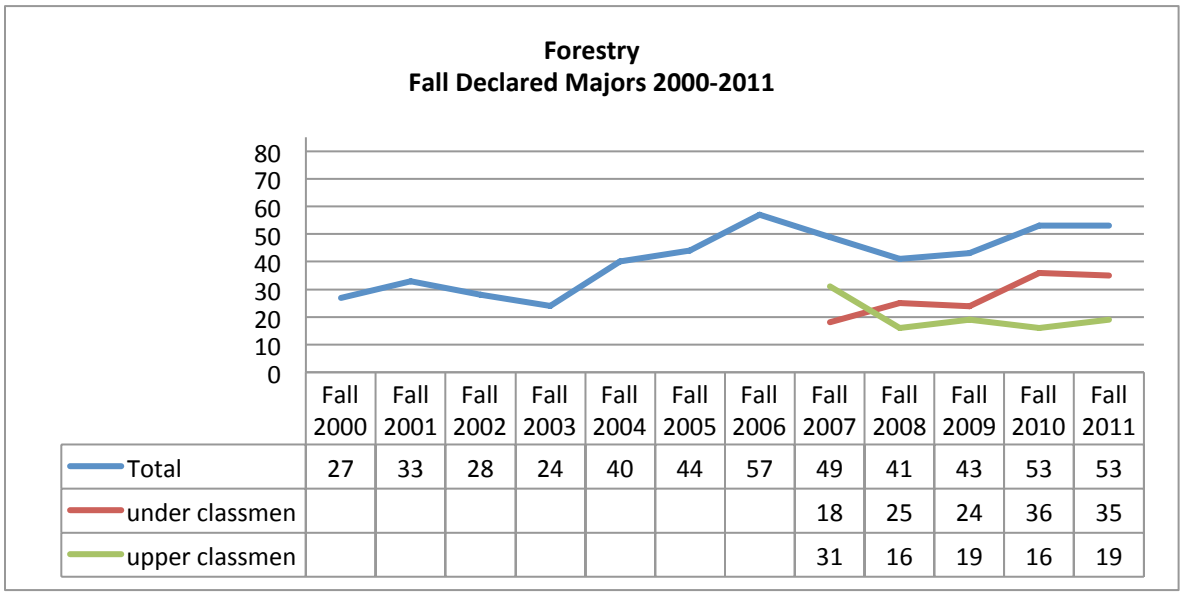

	Fall 2000	Fall 2001	Fall 2002	Fall 2003	Fall 2004	Fall 2005	Fall 2006	Fall 2007	Fall 2008	Fall 2009	Fall 2010	Fall 2011
Total	27	33	28	24	40	44	57	49	41	43	53	53
under classmen								18	25	24	36	35
upper classmen								31	16	19	16	19

Environmental Geology Undergraduate Program

These graphs include the majors from the Watershed Management program and Environmental Science majors with a concentration in environmental geology. Both of those programs were subsumed into the current Environmental Geology program.

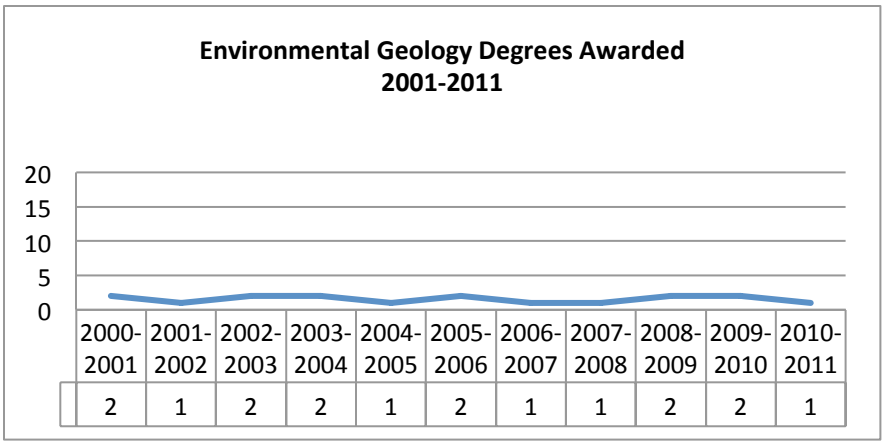

2000-2001	2001-2002	2002-2003	2003-2004	2004-2005	2005-2006	2006-2007	2007-2008	2008-2009	2009-2010	2010-2011
2	1	2	2	1	2	1	1	2	2	1

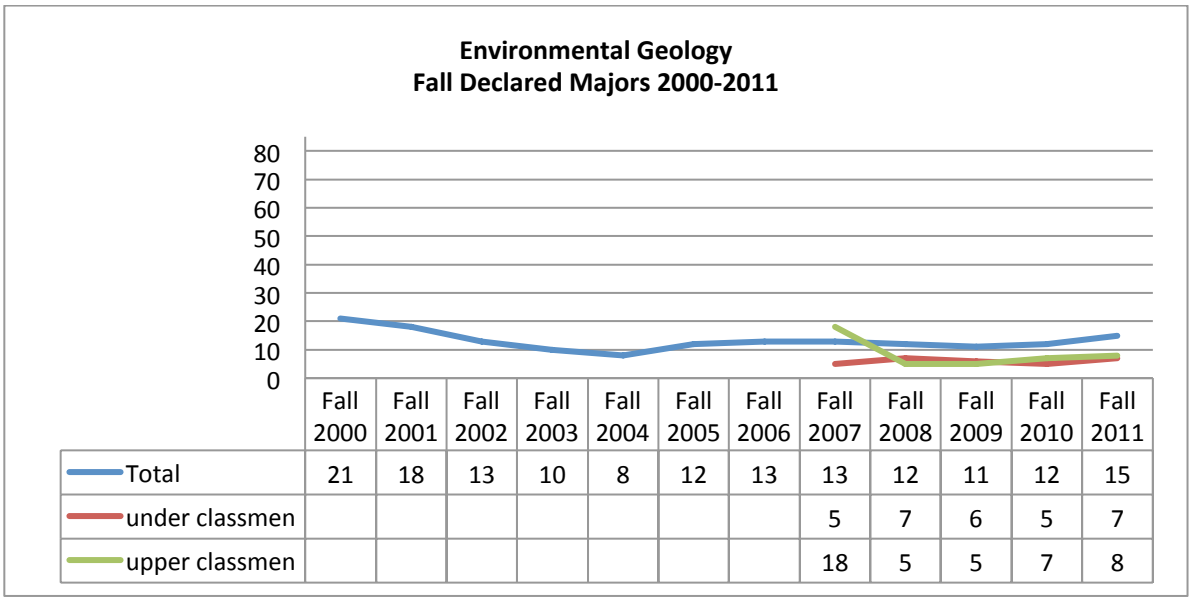

	Fall 2000	Fall 2001	Fall 2002	Fall 2003	Fall 2004	Fall 2005	Fall 2006	Fall 2007	Fall 2008	Fall 2009	Fall 2010	Fall 2011
Total	21	18	13	10	8	12	13	13	12	11	12	15
under classmen								5	7	6	5	7
upper classmen								18	5	5	7	8

Department of Nursing

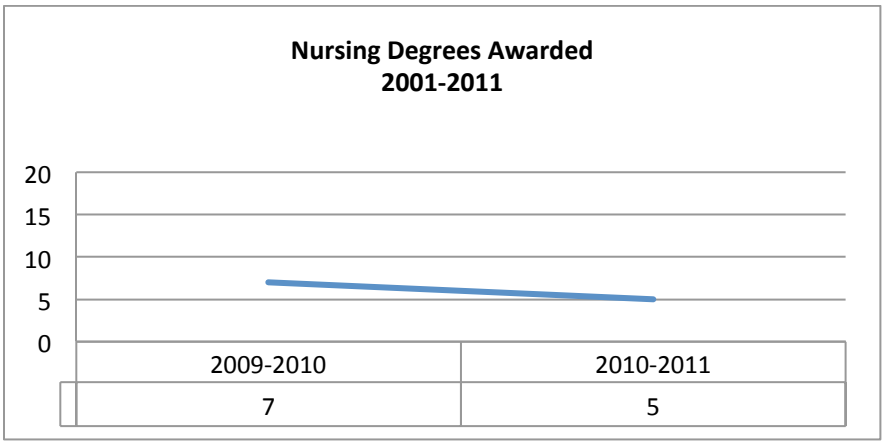

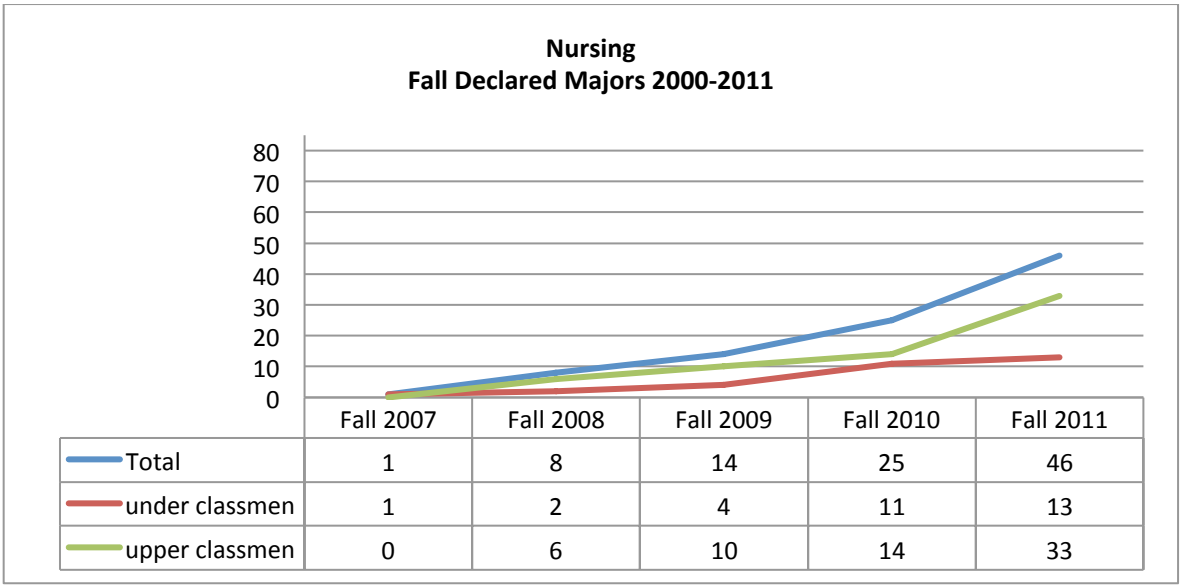

	Fall 2007	Fall 2008	Fall 2009	Fall 2010	Fall 2011
Total	1	8	14	25	46
under classmen	1	2	4	11	13
upper classmen	0	6	10	14	33

Department of Social and Behavioral Sciences

Criminal Justice Studies Undergraduate Program

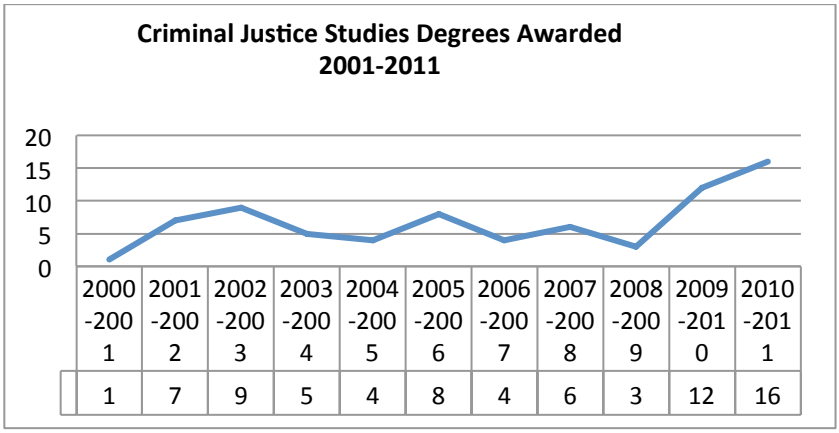

2000-2001	2001-2002	2002-2003	2003-2004	2004-2005	2005-2006	2006-2007	2007-2008	2008-2009	2009-2010	2010-2011
1	7	9	5	4	8	4	6	3	12	16

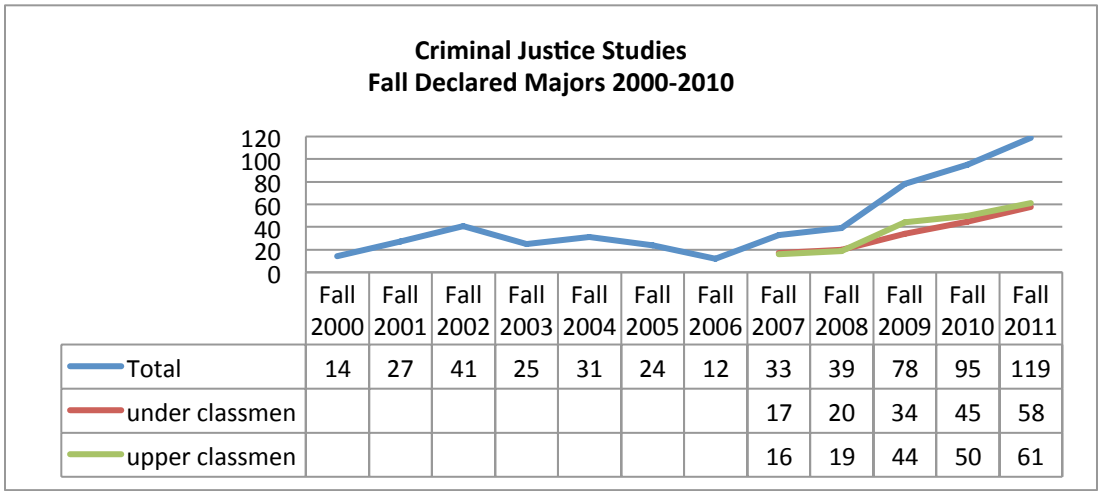

	Fall 2000	Fall 2001	Fall 2002	Fall 2003	Fall 2004	Fall 2005	Fall 2006	Fall 2007	Fall 2008	Fall 2009	Fall 2010	Fall 2011
Total	14	27	41	25	31	24	12	33	39	78	95	119
under classmen								17	20	34	45	58
upper classmen								16	19	44	50	61

Psychology Undergraduate Program

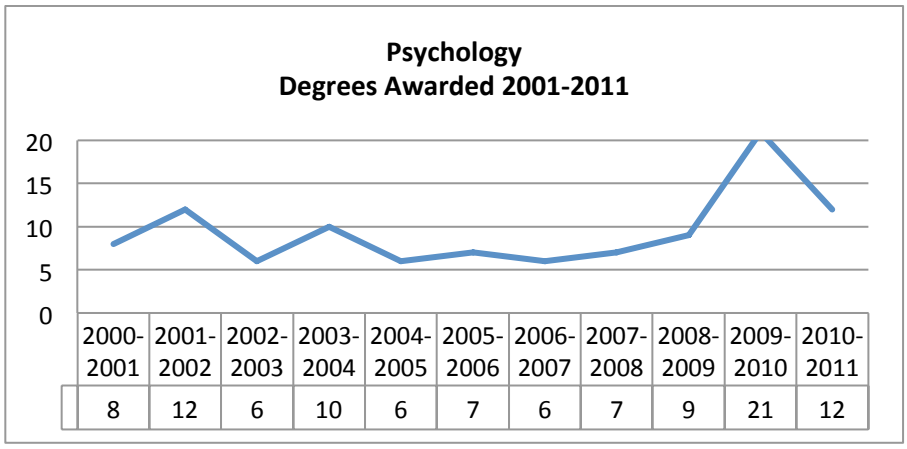

2000-2001	2001-2002	2002-2003	2003-2004	2004-2005	2005-2006	2006-2007	2007-2008	2008-2009	2009-2010	2010-2011
8	12	6	10	6	7	6	7	9	21	12



	Fall 2000	Fall 2001	Fall 2002	Fall 2003	Fall 2004	Fall 2005	Fall 2006	Fall 2007	Fall 2008	Fall 2009	Fall 2010	Fall 2011
Total	60	44	41	42	31	37	61	51	78	78	80	96
under classmen								22	42	41	48	65
upper classmen								19	36	37	32	31

Psychology Graduate Program



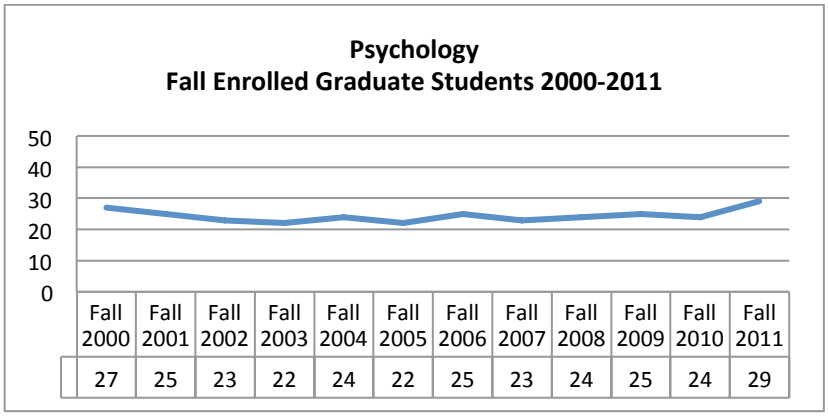

Sociology/Anthropology Undergraduate Program



	2000-2001	2001-2002	2002-2003	2003-2004	2004-2005	2005-2006	2006-2007	2007-2008	2008-2009	2009-2010	2010-2011
Anthropology	1	1	1	1	0	0	1	0	0	1	1
Sociology/Criminology	10	7	8	10	13	10	5	11	4	9	6

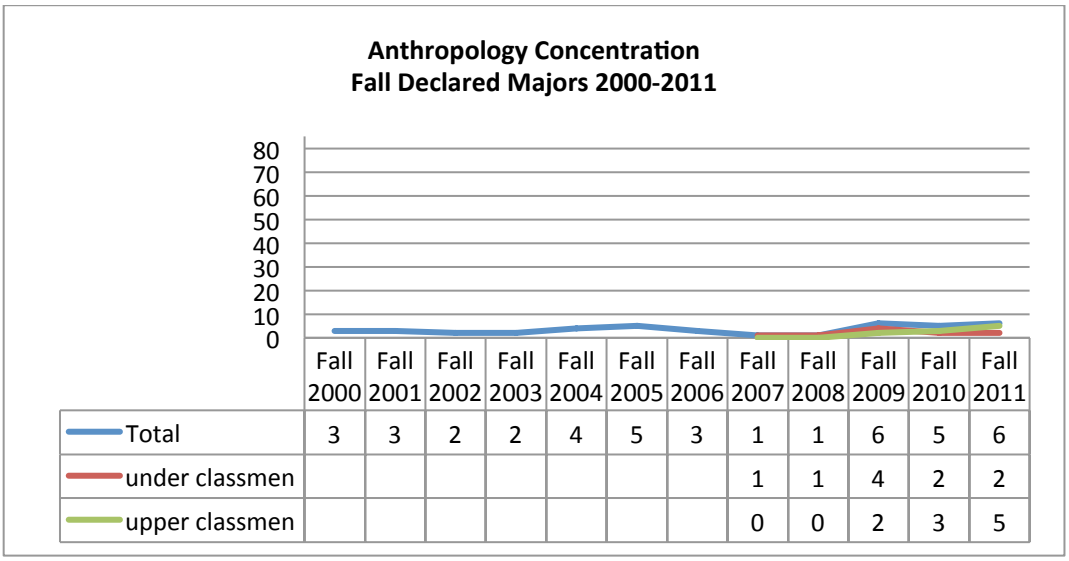

	Fall 2000	Fall 2001	Fall 2002	Fall 2003	Fall 2004	Fall 2005	Fall 2006	Fall 2007	Fall 2008	Fall 2009	Fall 2010	Fall 2011
Total	3	3	2	2	4	5	3	1	1	6	5	6
under classmen								1	1	4	2	2
upper classmen								0	0	2	3	5

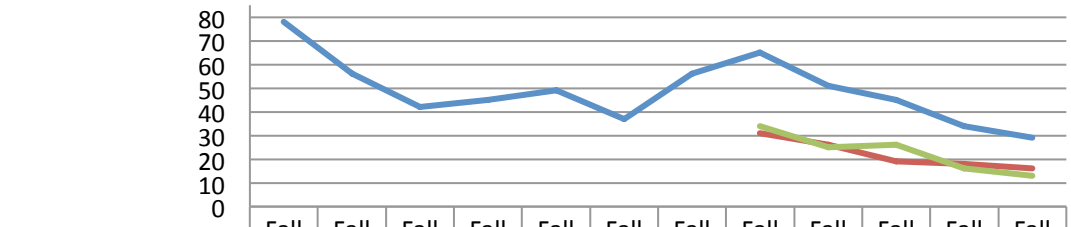

	Fall 2000	Fall 2001	Fall 2002	Fall 2003	Fall 2004	Fall 2005	Fall 2006	Fall 2007	Fall 2008	Fall 2009	Fall 2010	Fall 2011
Total	78	56	42	45	49	37	56	65	51	45	34	29
under classmen								31	26	19	18	16
upper classmen								34	25	26	16	13

Department of Visual and Performing Arts

Fine Arts Undergraduate Program

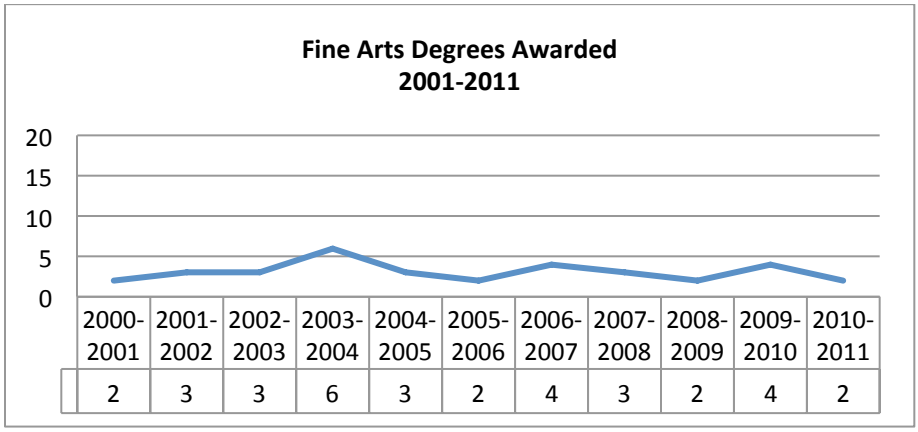

2000-2001	2001-2002	2002-2003	2003-2004	2004-2005	2005-2006	2006-2007	2007-2008	2008-2009	2009-2010	2010-2011
2	3	3	6	3	2	4	3	2	4	2

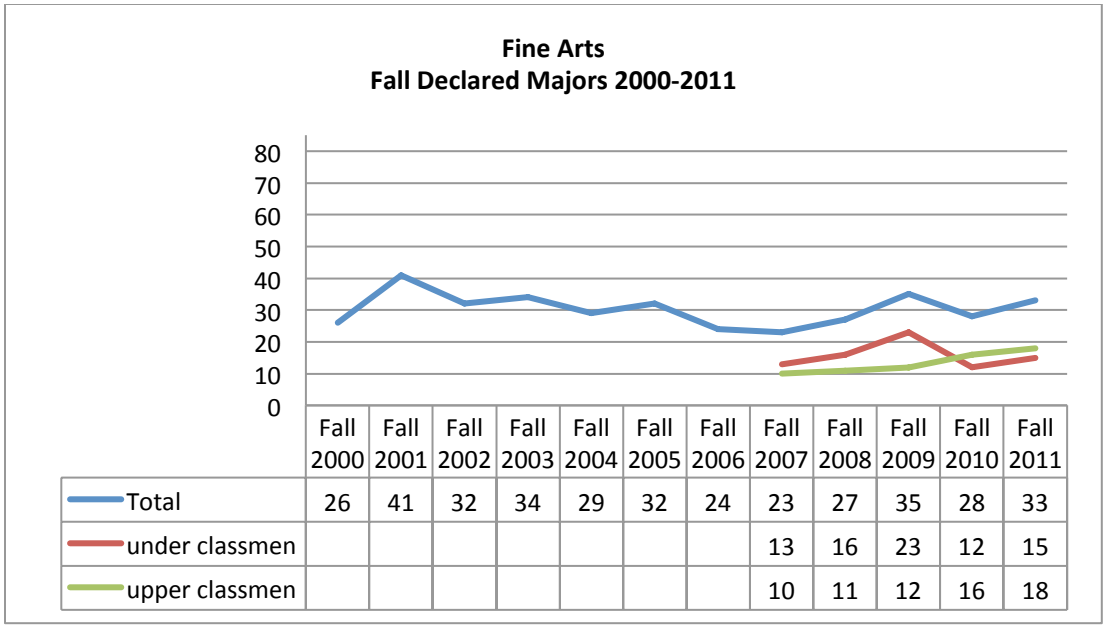

	Fall 2000	Fall 2001	Fall 2002	Fall 2003	Fall 2004	Fall 2005	Fall 2006	Fall 2007	Fall 2008	Fall 2009	Fall 2010	Fall 2011
Total	26	41	32	34	29	32	24	23	27	35	28	33
under classmen								13	16	23	12	15
upper classmen								10	11	12	16	18

Music Undergraduate Program

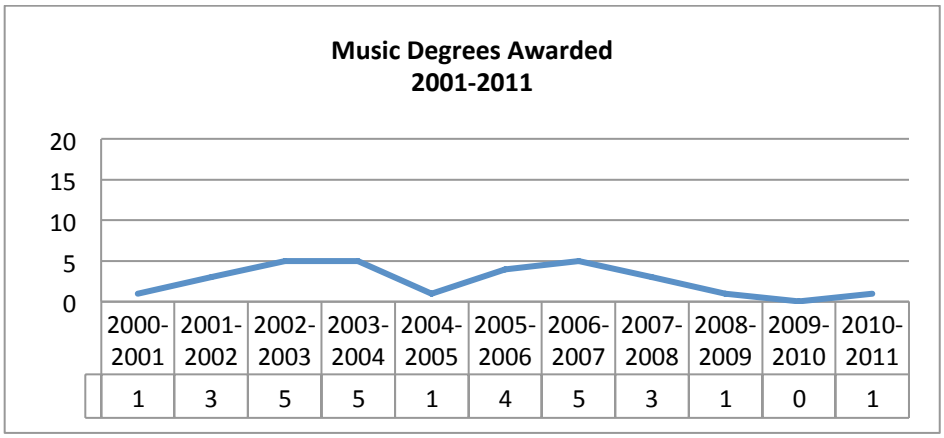

2000-2001	2001-2002	2002-2003	2003-2004	2004-2005	2005-2006	2006-2007	2007-2008	2008-2009	2009-2010	2010-2011
1	3	5	5	1	4	5	3	1	0	1

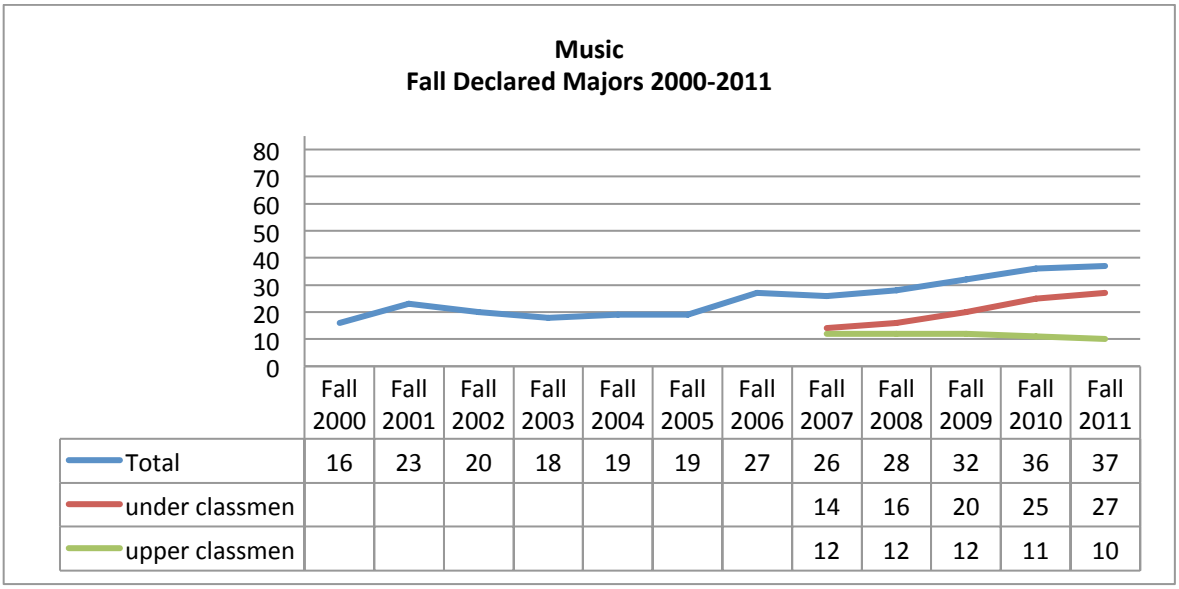

	Fall 2000	Fall 2001	Fall 2002	Fall 2003	Fall 2004	Fall 2005	Fall 2006	Fall 2007	Fall 2008	Fall 2009	Fall 2010	Fall 2011
Total	16	23	20	18	19	19	27	26	28	32	36	37
under classmen								14	16	20	25	27
upper classmen								12	12	12	11	10

Interdisciplinary Programs

University Studies Undergraduate Program

(this is a new program)

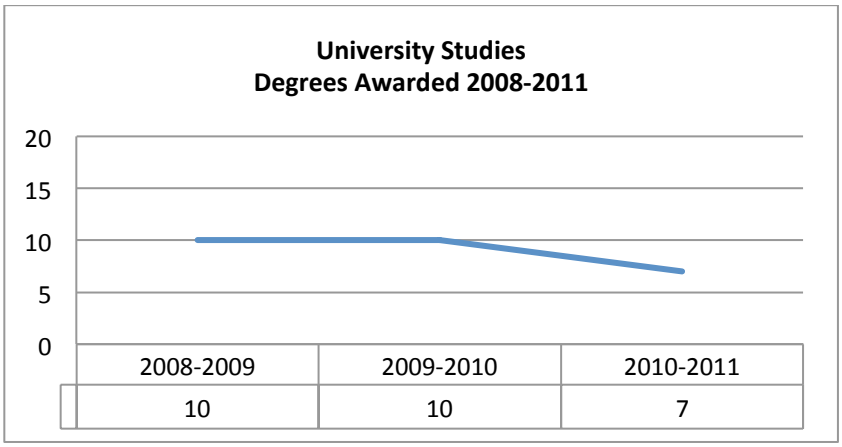

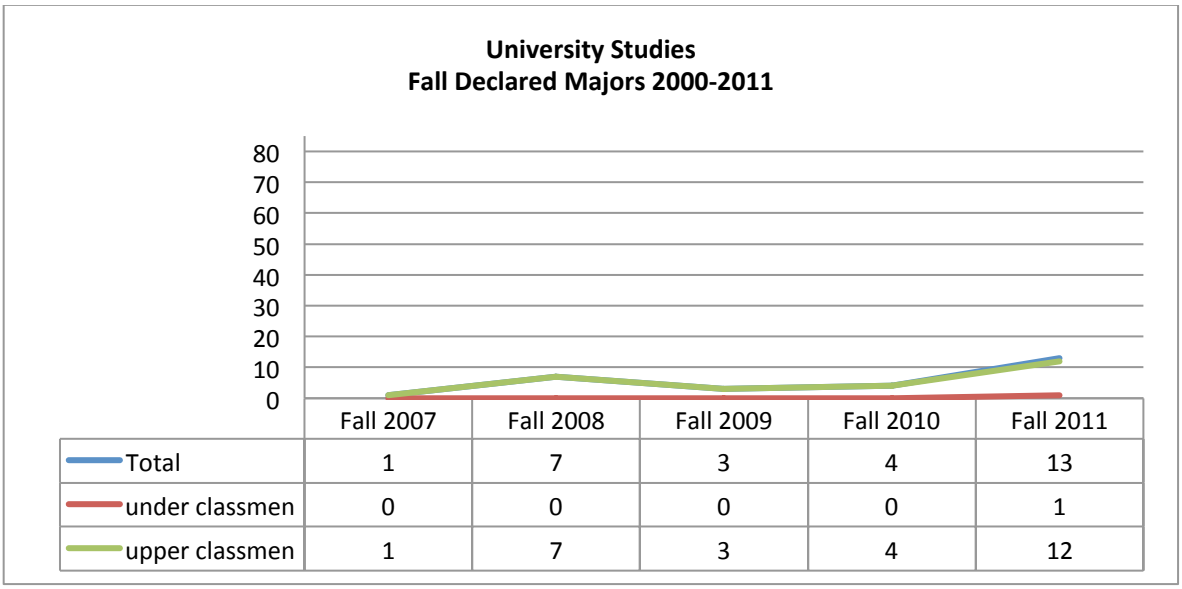

Life Sciences Graduate Program

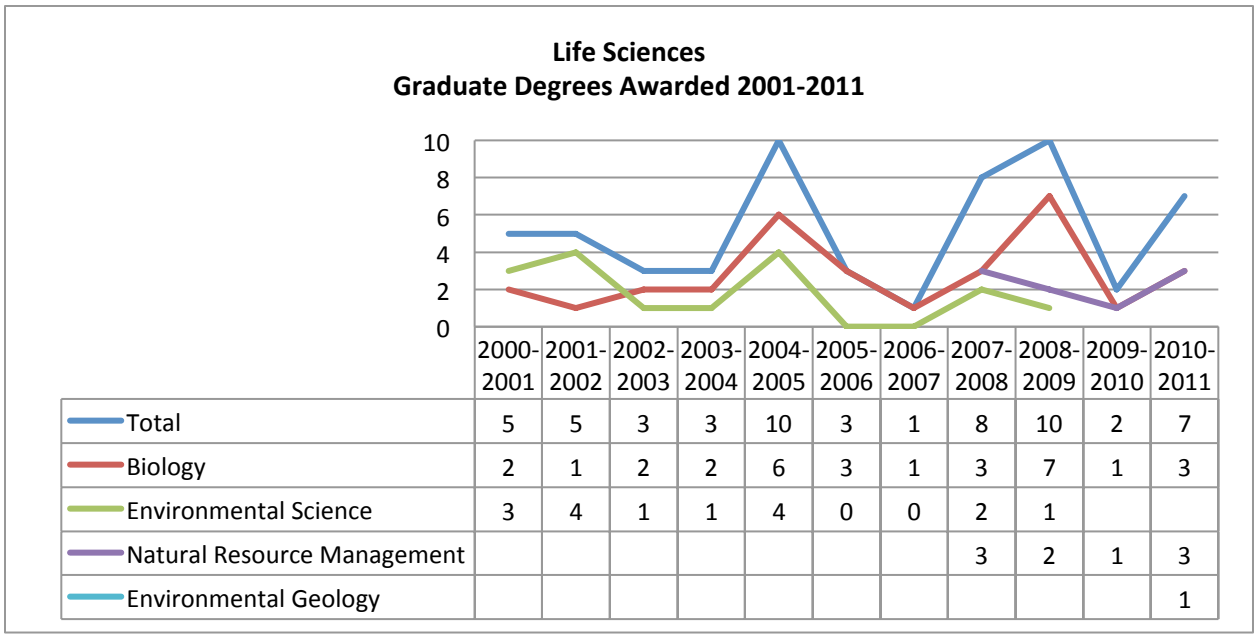

	2000-2001	2001-2002	2002-2003	2003-2004	2004-2005	2005-2006	2006-2007	2007-2008	2008-2009	2009-2010	2010-2011
Total	5	5	3	3	10	3	1	8	10	2	7
Biology	2	1	2	2	6	3	1	3	7	1	3
Environmental Science	3	4	1	1	4	0	0	2	1		
Natural Resource Management								3	2	1	3
Environmental Geology											1

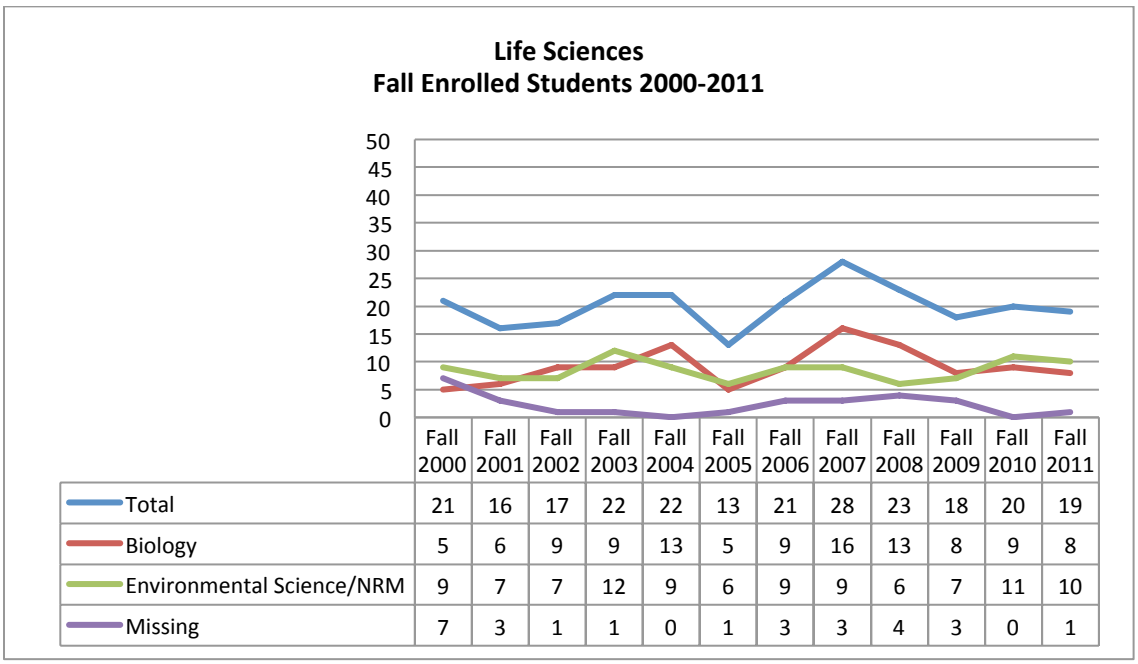

	Fall 2000	Fall 2001	Fall 2002	Fall 2003	Fall 2004	Fall 2005	Fall 2006	Fall 2007	Fall 2008	Fall 2009	Fall 2010	Fall 2011
Total	21	16	17	22	22	13	21	28	23	18	20	19
Biology	5	6	9	9	13	5	9	16	13	8	9	8
Environmental Science/NRM	9	7	7	12	9	6	9	9	6	7	11	10
Missing	7	3	1	1	0	1	3	3	4	3	0	1

Media Arts and Computer Science Graduate Program

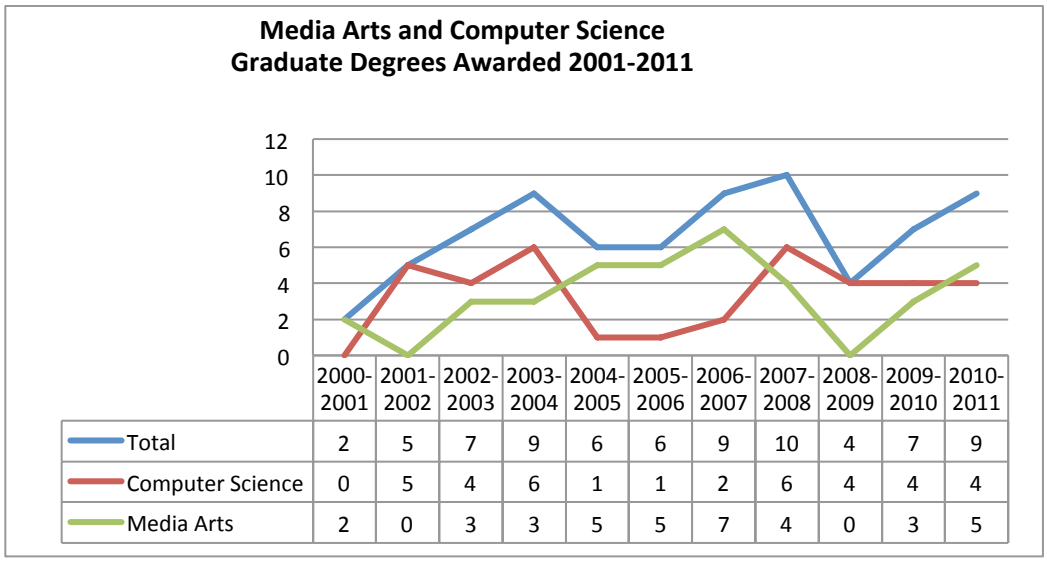

	2000-2001	2001-2002	2002-2003	2003-2004	2004-2005	2005-2006	2006-2007	2007-2008	2008-2009	2009-2010	2010-2011
Total	2	5	7	9	6	6	9	10	4	7	9
Computer Science	0	5	4	6	1	1	2	6	4	4	4
Media Arts	2	0	3	3	5	5	7	4	0	3	5

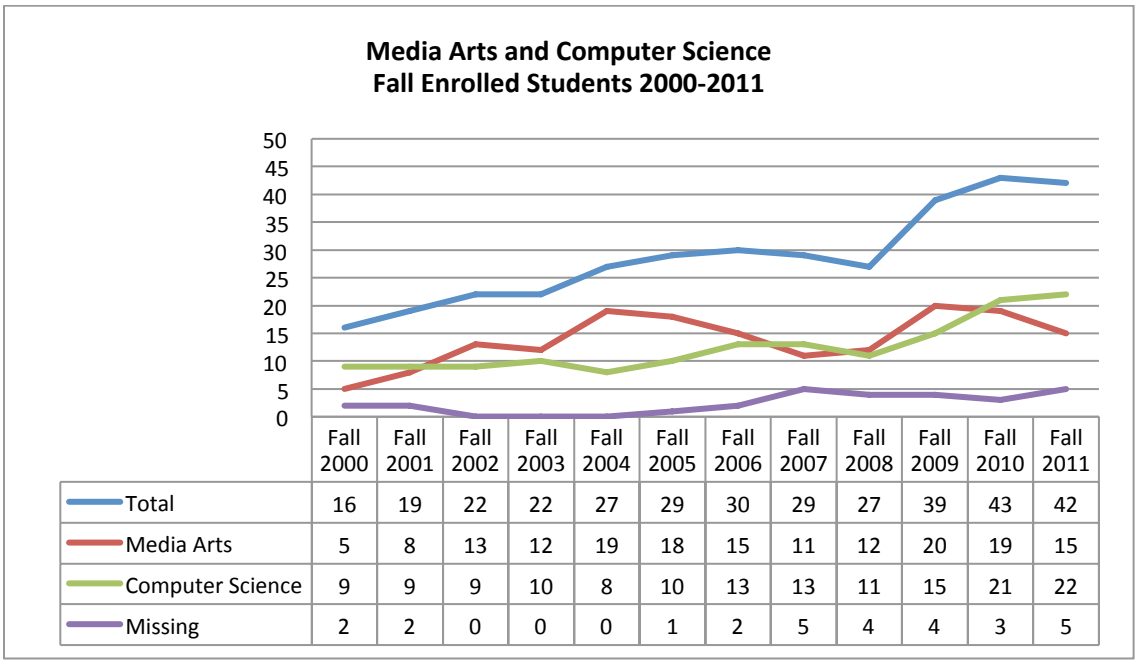

	Fall 2000	Fall 2001	Fall 2002	Fall 2003	Fall 2004	Fall 2005	Fall 2006	Fall 2007	Fall 2008	Fall 2009	Fall 2010	Fall 2011
Total	16	19	22	22	27	29	30	29	27	39	43	42
Media Arts	5	8	13	12	19	18	15	11	12	20	19	15
Computer Science	9	9	9	10	8	10	13	13	11	15	21	22
Missing	2	2	0	0	0	1	2	5	4	4	3	5

Public Affairs Graduate Program

Public Affairs
Graduate Degrees Awarded 2001-2011

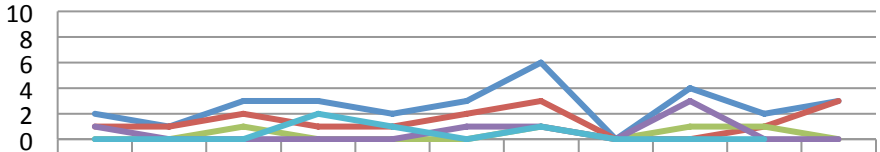

	2000-2001	2001-2002	2002-2003	2003-2004	2004-2005	2005-2006	2006-2007	2007-2008	2008-2009	2009-2010	2010-2011
Total	2	1	3	3	2	3	6	0	4	2	3
Political and Government Processes	1	1	2	1	1	2	3	0	0	1	3
Historical and Cultural Perspectives	0	0	1	0	0	0	1	0	1	1	0
Applied Sociology	1	0	0	0	0	1	1	0	3	0	0
Administration	0	0	0	2	1	0	1	0	0	0	

Public Affairs
Fall Enrolled Students 2000-201

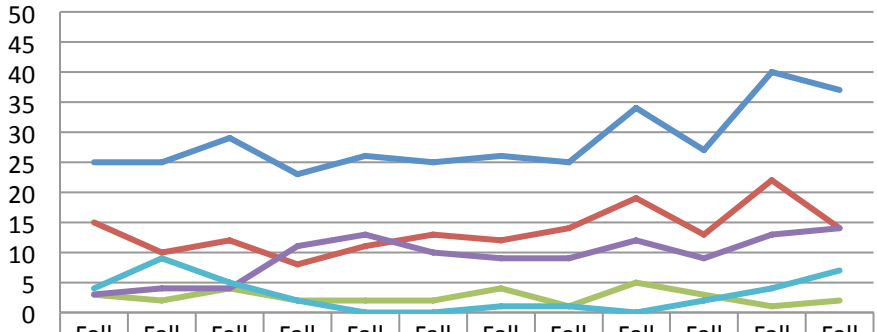

	Fall 2000	Fall 2001	Fall 2002	Fall 2003	Fall 2004	Fall 2005	Fall 2006	Fall 2007	Fall 2008	Fall 2009	Fall 2010	Fall 2011
Total	25	25	29	23	26	25	26	25	34	27	40	37
Political and Government Processes	15	10	12	8	11	13	12	14	19	13	22	14
History	3	2	4	2	2	2	4	1	5	3	1	2
Applied Sociology/Administration	3	4	4	11	13	10	9	9	12	9	13	14
Missing	4	9	5	2	0	0	1	1	0	2	4	7

Southwest Studies Graduate Program

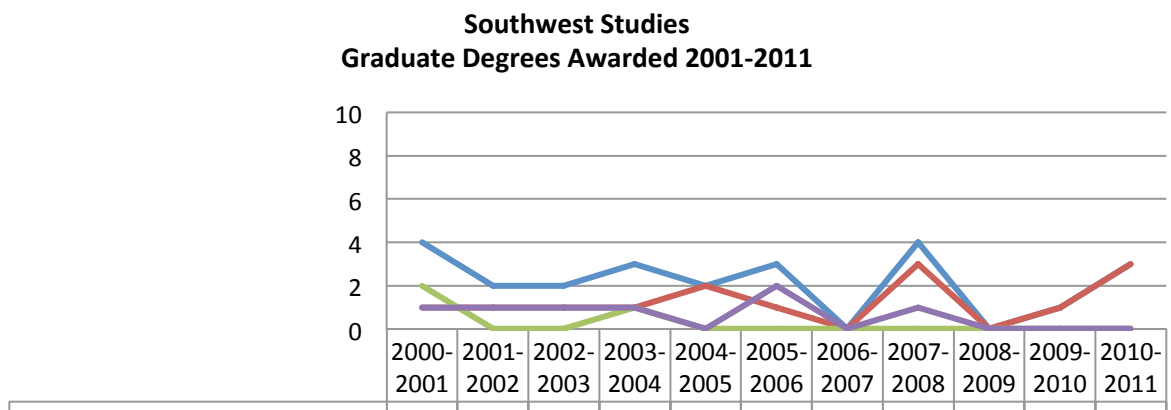

	2000-2001	2001-2002	2002-2003	2003-2004	2004-2005	2005-2006	2006-2007	2007-2008	2008-2009	2009-2010	2010-2011
Total	4	2	2	3	2	3	0	4	0	1	3
Anthropology	1	1	1	1	2	1	0	3	0	1	3
History and Political Science	2	0	0	1	0	0	0	0	0	0	0
Hispanic Language and Literature	1	1	1	1	0	2	0	1	0	0	0

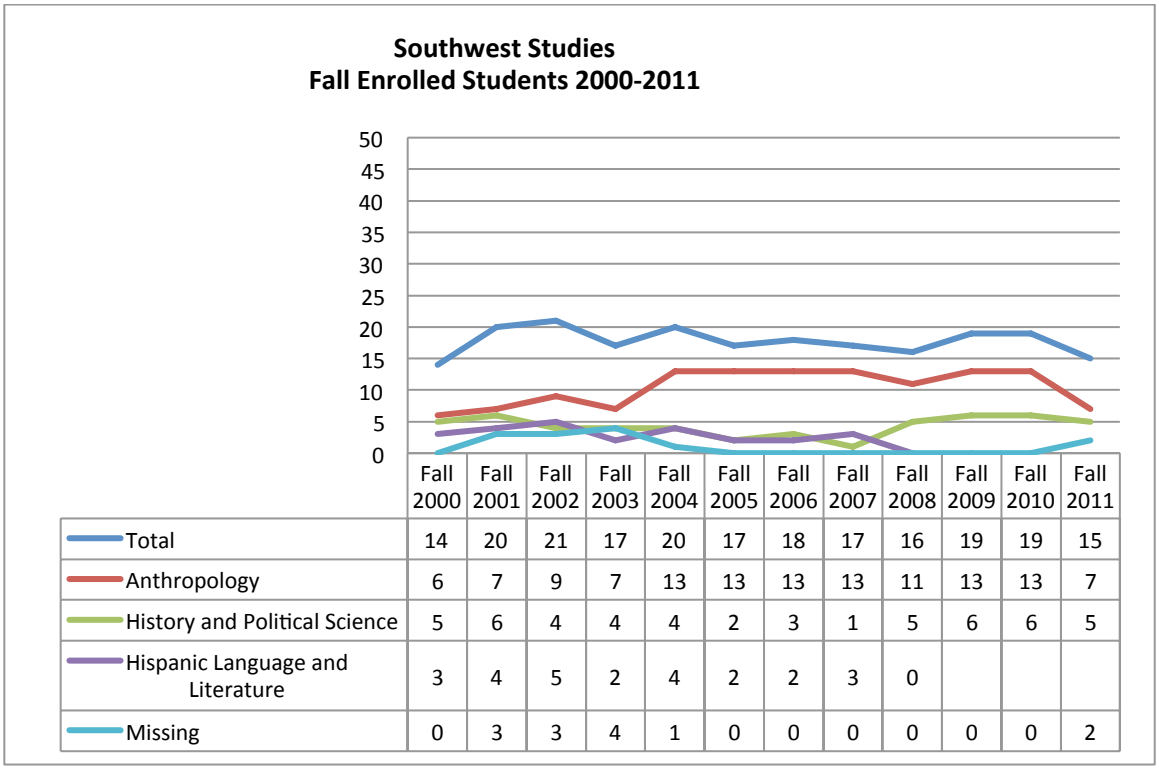

	Fall 2000	Fall 2001	Fall 2002	Fall 2003	Fall 2004	Fall 2005	Fall 2006	Fall 2007	Fall 2008	Fall 2009	Fall 2010	Fall 2011
Total	14	20	21	17	20	17	18	17	16	19	19	15
Anthropology	6	7	9	7	13	13	13	13	11	13	13	7
History and Political Science	5	6	4	4	4	2	3	1	5	6	6	5
Hispanic Language and Literature	3	4	5	2	4	2	2	3	0			
Missing	0	3	3	4	1	0	0	0	0	0	0	2

School of Business, Media and Technology

Business Program

Business Undergraduate Program

Business Undergraduate Degrees Awarded 2001-2011

This program consolidated under one major, Business Administration, with the other majors reported as concentrations. Data up to 20070-2008 reflect declared majors. Data from 2008-2010 reflects concentrations. All these students received a degree, or majored in, Business Administration.

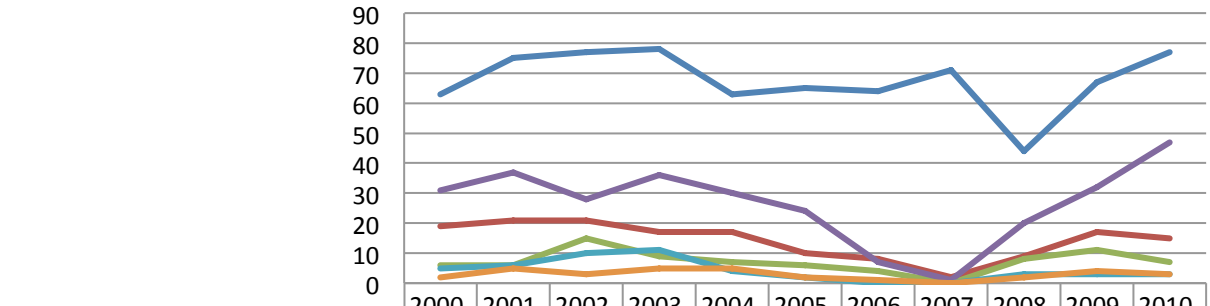

	2000-2001	2001-2002	2002-2003	2003-2004	2004-2005	2005-2006	2006-2007	2007-2008	2008-2009	2009-2010	2010-2011
Total Business Administration	63	75	77	78	63	65	64	71	44	67	77
Accounting	19	21	21	17	17	10	8	2	9	17	15
Finance	6	6	15	9	7	6	4	0	8	11	7
Management	31	37	28	36	30	24	7	1	20	32	47
Management Information Systems	5	6	10	11	4	2	0	0	3	3	3
Marketing	2	5	3	5	5	2	1	0	2	4	3
Marketing/Media Arts											1
International Business									2		1

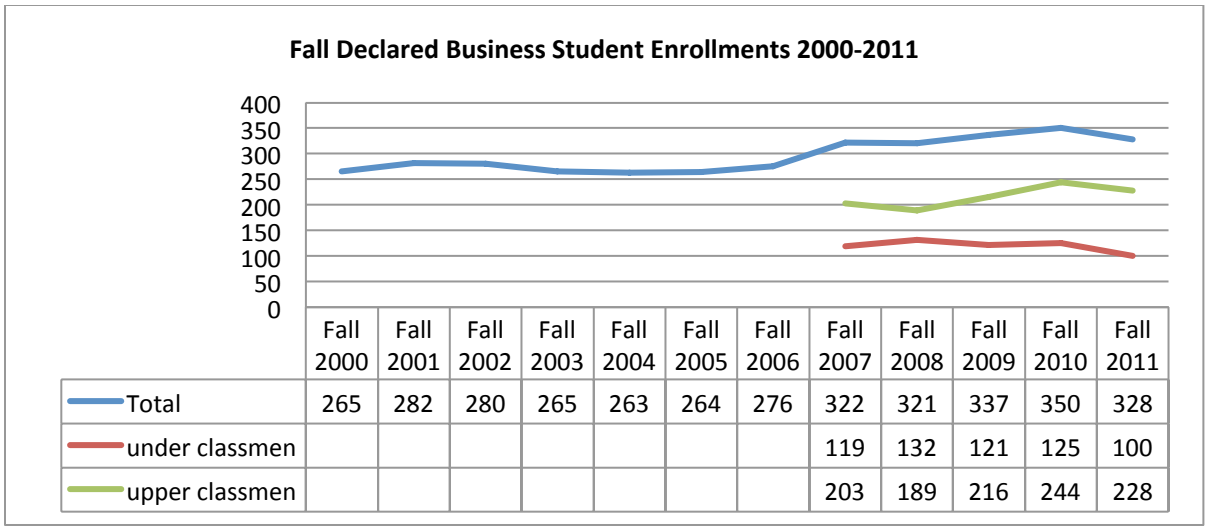

	Fall 2000	Fall 2001	Fall 2002	Fall 2003	Fall 2004	Fall 2005	Fall 2006	Fall 2007	Fall 2008	Fall 2009	Fall 2010	Fall 2011
Total	265	282	280	265	263	264	276	322	321	337	350	328
under classmen								119	132	121	125	100
upper classmen								203	189	216	244	228

Business Graduate Program

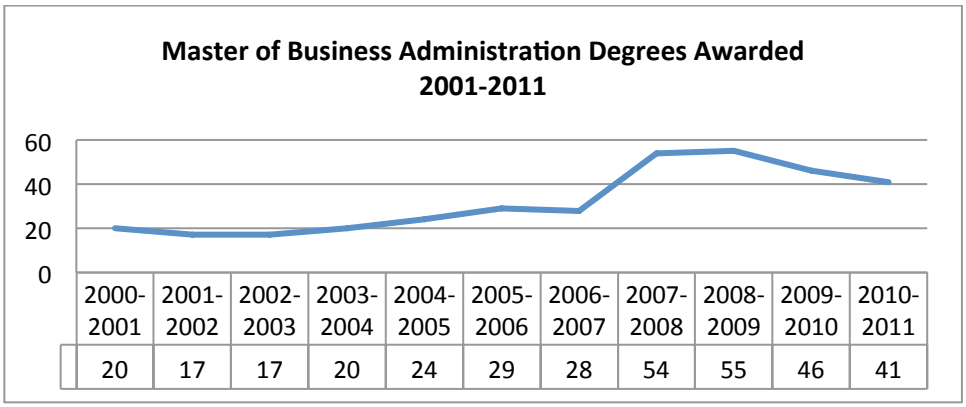

2000-2001	2001-2002	2002-2003	2003-2004	2004-2005	2005-2006	2006-2007	2007-2008	2008-2009	2009-2010	2010-2011
20	17	17	20	24	29	28	54	55	46	41

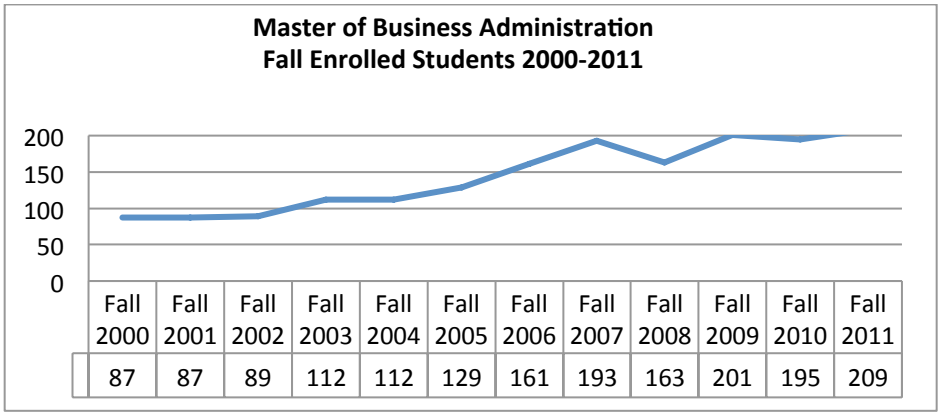

Fall 2000	Fall 2001	Fall 2002	Fall 2003	Fall 2004	Fall 2005	Fall 2006	Fall 2007	Fall 2008	Fall 2009	Fall 2010	Fall 2011
87	87	89	112	112	129	161	193	163	201	195	209

Media Arts Undergraduate Program

These charts include the discontinued majors of Design Studies, Communication Arts, Mass Communication and Visual Communication Design majors all of which were subsumed into the Media Arts major.

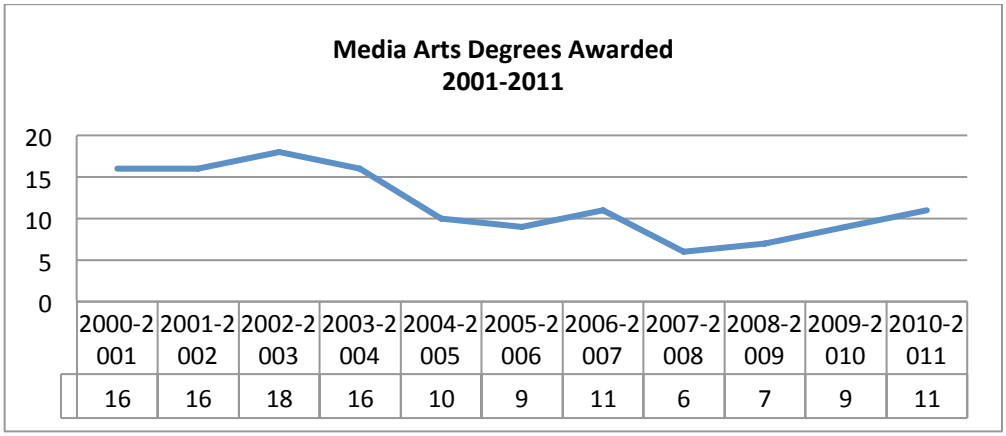

2000-2001	2001-2002	2002-2003	2003-2004	2004-2005	2005-2006	2006-2007	2007-2008	2008-2009	2009-2010	2010-2011
16	16	18	16	10	9	11	6	7	9	11

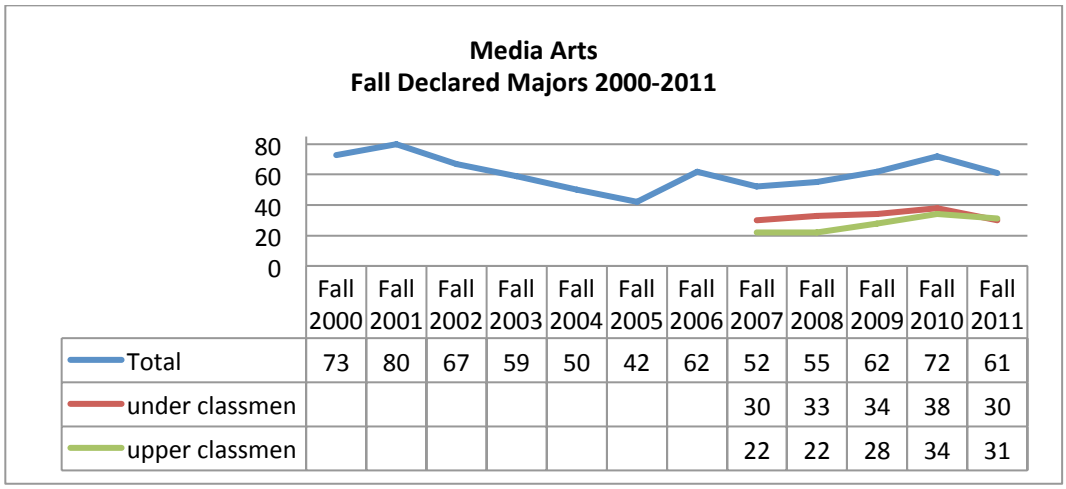

	Fall 2000	Fall 2001	Fall 2002	Fall 2003	Fall 2004	Fall 2005	Fall 2006	Fall 2007	Fall 2008	Fall 2009	Fall 2010	Fall 2011
Total	73	80	67	59	50	42	62	52	55	62	72	61
under classmen								30	33	34	38	30
upper classmen								22	22	28	34	31

School of Education

Undergraduate Programs

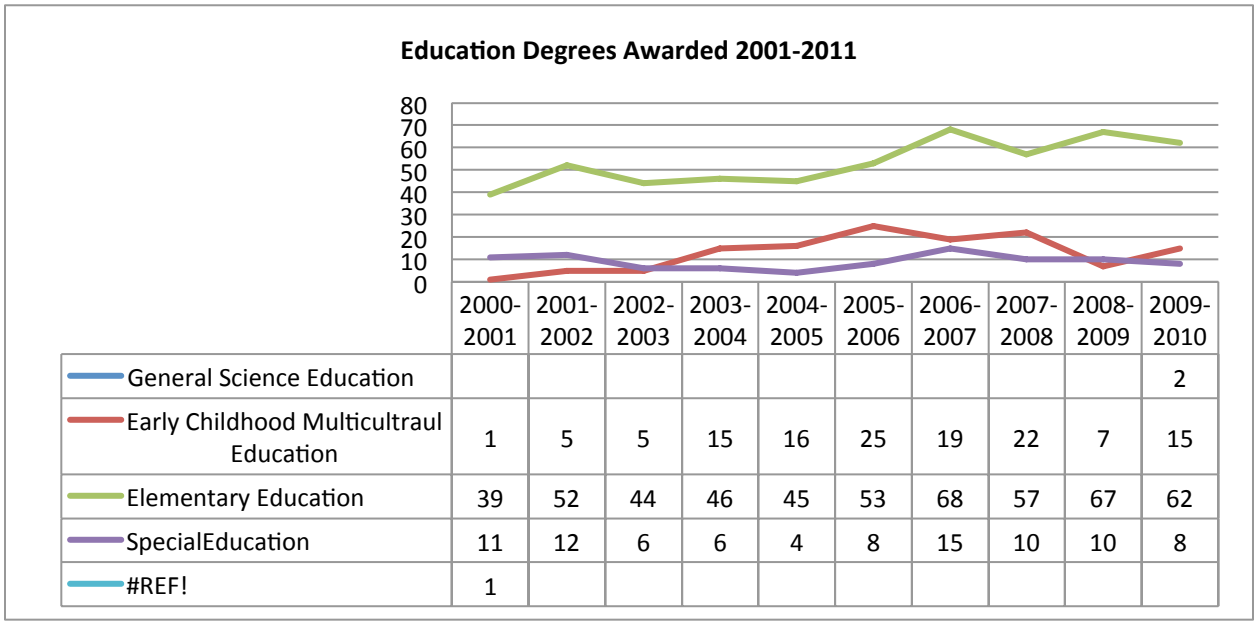

	2000-2001	2001-2002	2002-2003	2003-2004	2004-2005	2005-2006	2006-2007	2007-2008	2008-2009	2009-2010
General Science Education										2
Early Childhood Multicultraul Education	1	5	5	15	16	25	19	22	7	15
Elementary Education	39	52	44	46	45	53	68	57	67	62
SpecialEducation	11	12	6	6	4	8	15	10	10	8
#REF!	1									

Early Childhood/Multicultural Education

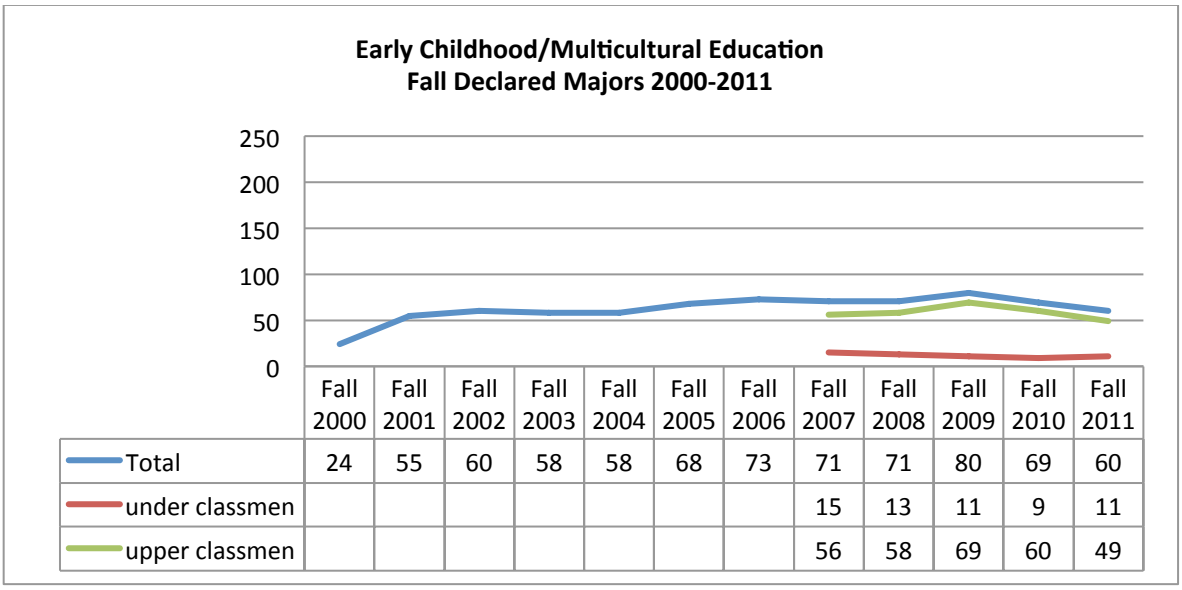

	Fall 2000	Fall 2001	Fall 2002	Fall 2003	Fall 2004	Fall 2005	Fall 2006	Fall 2007	Fall 2008	Fall 2009	Fall 2010	Fall 2011
Total	24	55	60	58	58	68	73	71	71	80	69	60
under classmen								15	13	11	9	11
upper classmen								56	58	69	60	49

Elementary Education

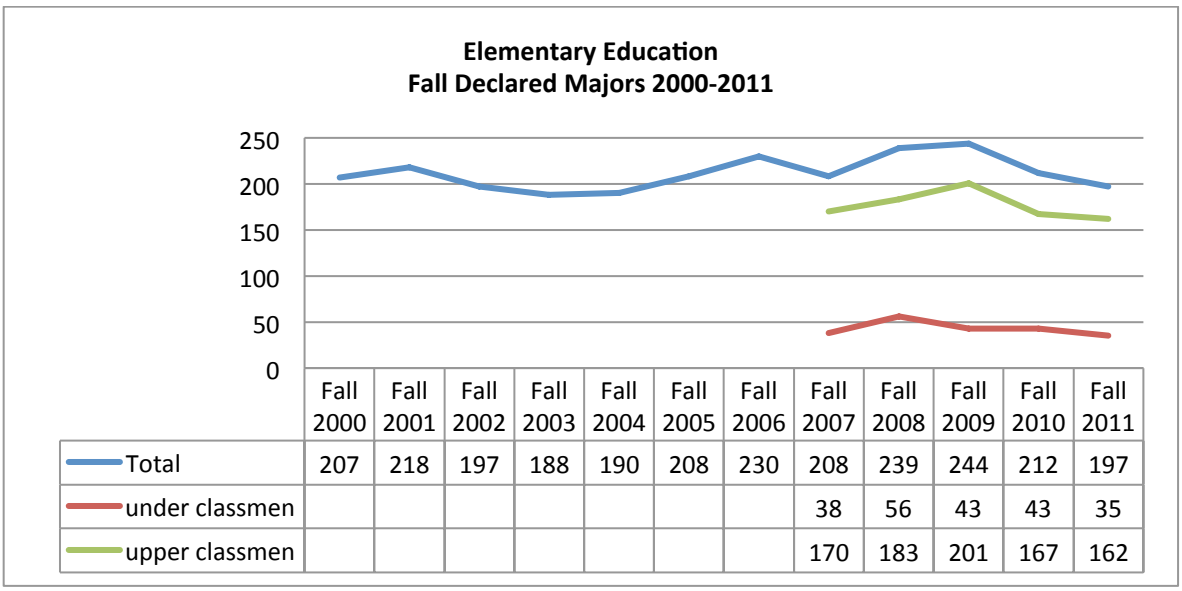

	Fall 2000	Fall 2001	Fall 2002	Fall 2003	Fall 2004	Fall 2005	Fall 2006	Fall 2007	Fall 2008	Fall 2009	Fall 2010	Fall 2011
Total	207	218	197	188	190	208	230	208	239	244	212	197
under classmen								38	56	43	43	35
upper classmen								170	183	201	167	162

Special Education

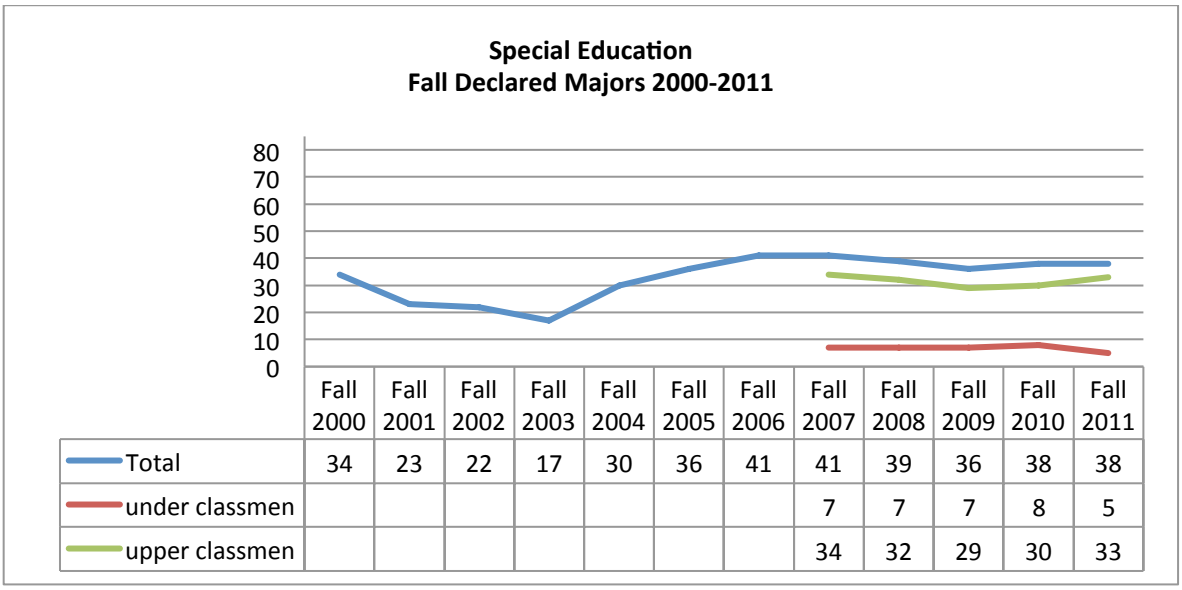

	Fall 2000	Fall 2001	Fall 2002	Fall 2003	Fall 2004	Fall 2005	Fall 2006	Fall 2007	Fall 2008	Fall 2009	Fall 2010	Fall 2011
Total	34	23	22	17	30	36	41	41	39	36	38	38
under classmen								7	7	7	8	5
upper classmen								34	32	29	30	33

Graduate Programs

Educational Administration/Educational Leadership

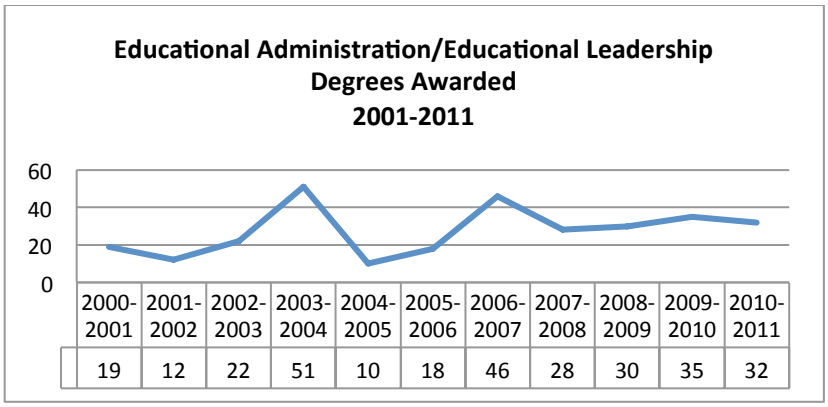

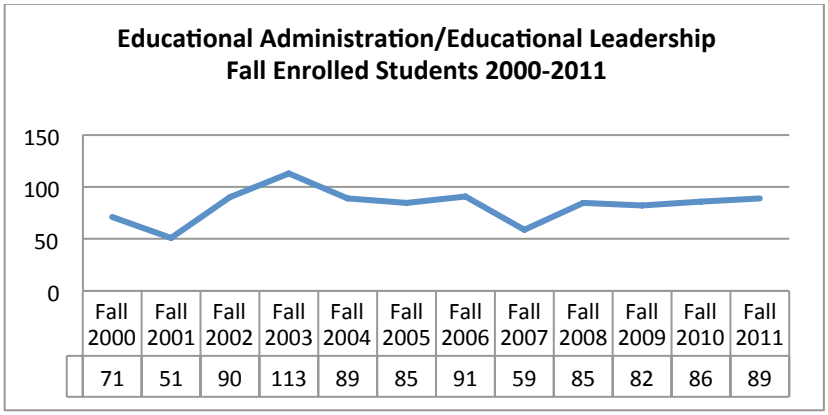

Curriculum and Instruction

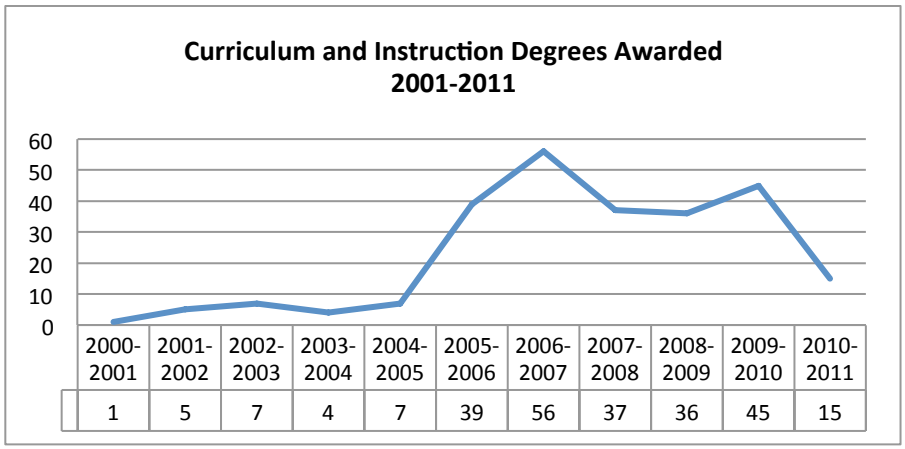

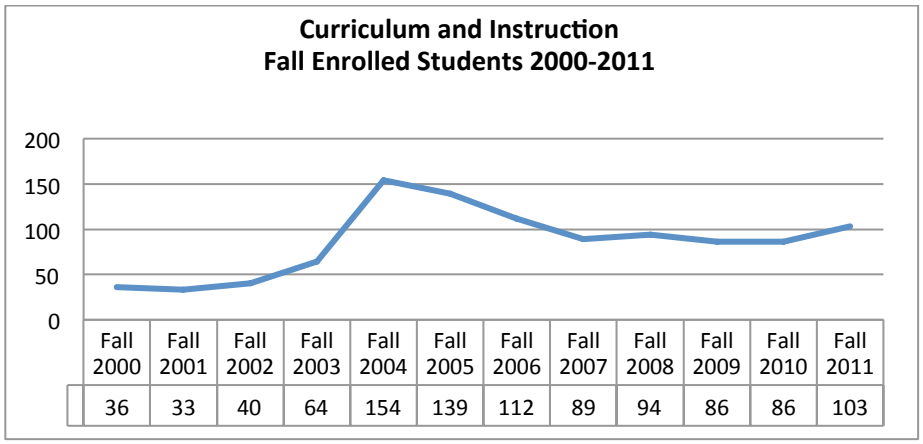

Special Education

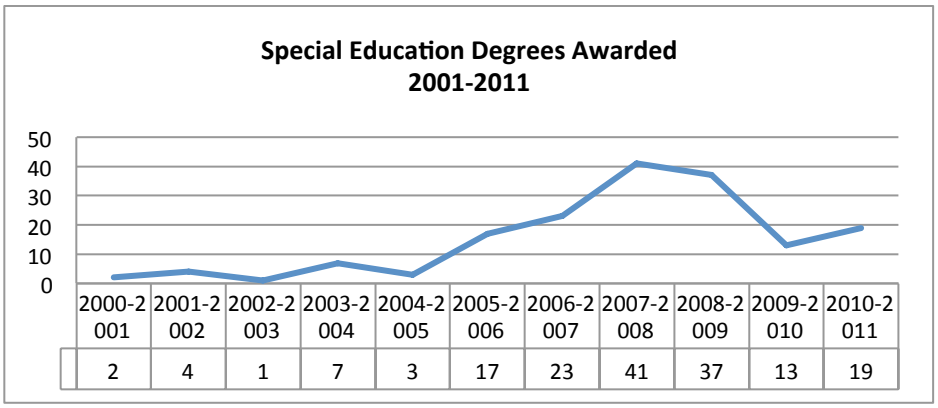

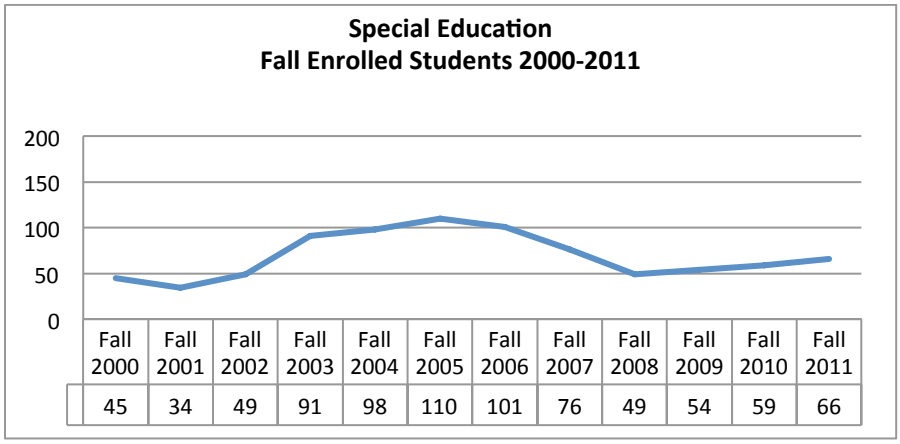

Guidance and Counseling

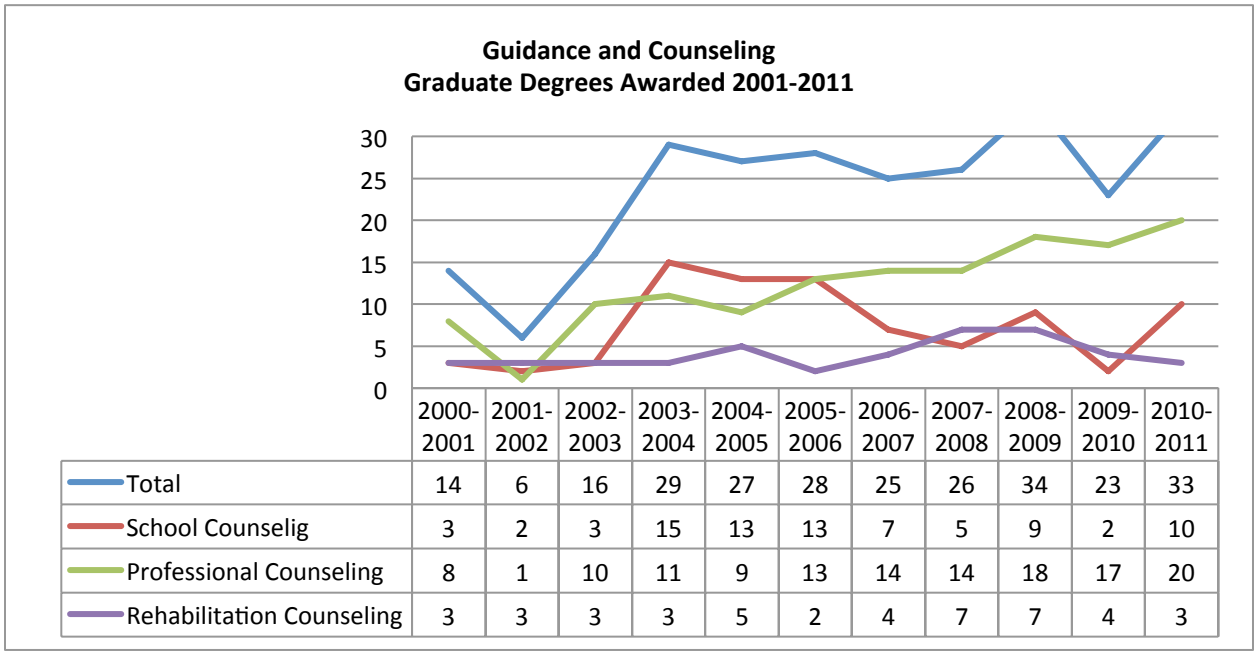

	2000-2001	2001-2002	2002-2003	2003-2004	2004-2005	2005-2006	2006-2007	2007-2008	2008-2009	2009-2010	2010-2011
Total	14	6	16	29	27	28	25	26	34	23	33
School Counselig	3	2	3	15	13	13	7	5	9	2	10
Professional Counseling	8	1	10	11	9	13	14	14	18	17	20
Rehabilitation Counseling	3	3	3	3	5	2	4	7	7	4	3

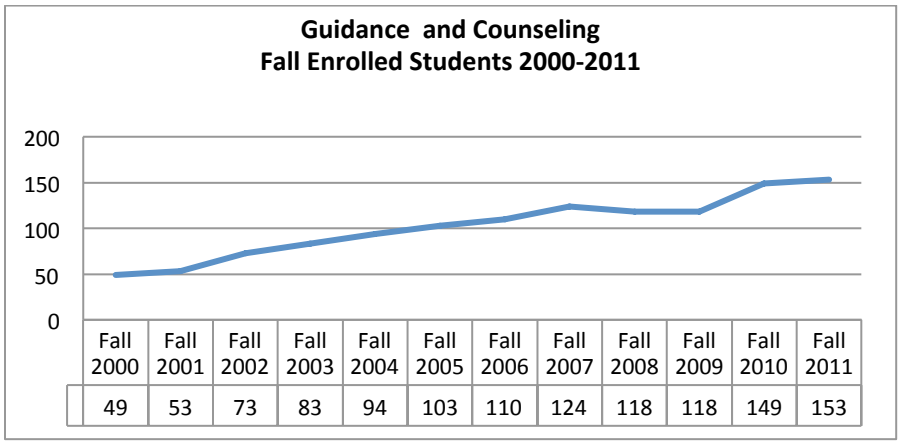

Fall 2000	Fall 2001	Fall 2002	Fall 2003	Fall 2004	Fall 2005	Fall 2006	Fall 2007	Fall 2008	Fall 2009	Fall 2010	Fall 2011
49	53	73	83	94	103	110	124	118	118	149	153

School of Social Work

Undergraduate Program

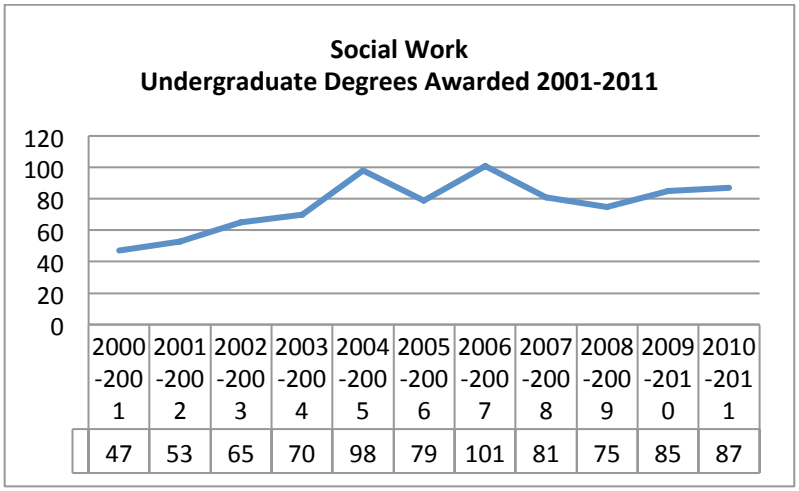

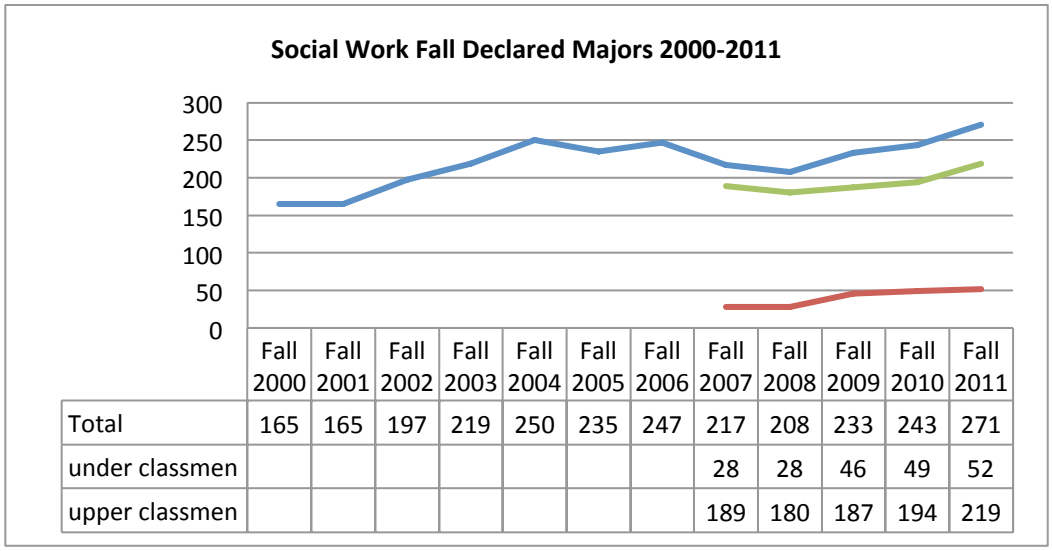

	Fall 2000	Fall 2001	Fall 2002	Fall 2003	Fall 2004	Fall 2005	Fall 2006	Fall 2007	Fall 2008	Fall 2009	Fall 2010	Fall 2011
Total	165	165	197	219	250	235	247	217	208	233	243	271
under classmen								28	28	46	49	52
upper classmen								189	180	187	194	219
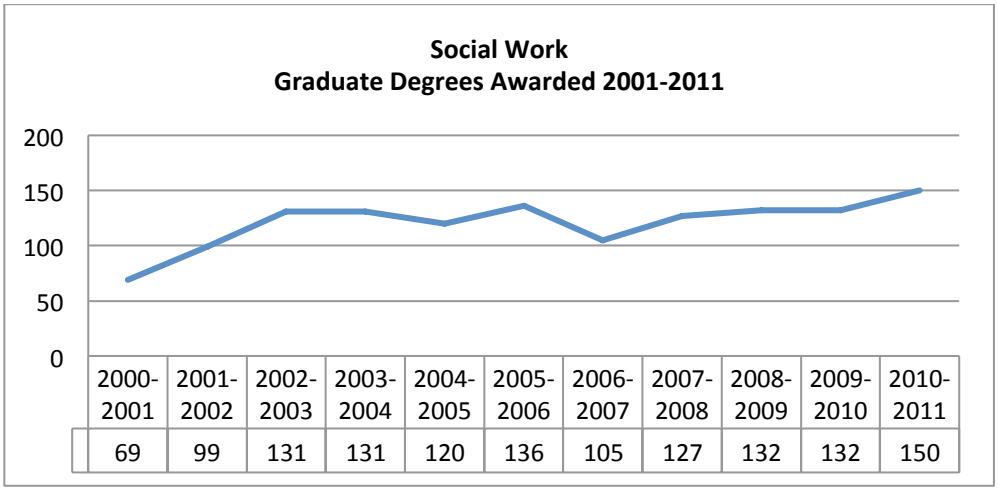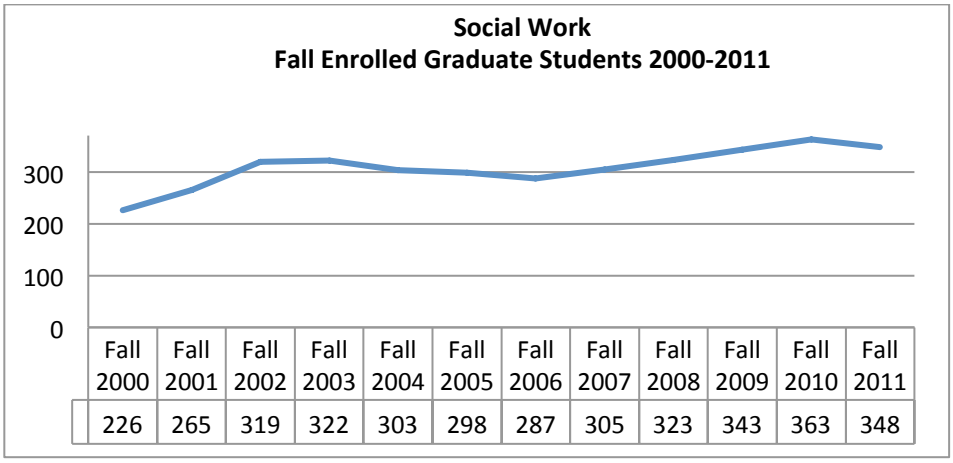
Graduate Program